## AM-176 / AMC-176



# Cascadable Thin Film Amplifier, 13 dB Gain, 5 - 1000 MHz

Rev. V4

#### **Features**

- 4.0 dB Typical Noise Figure
- 13.5 dBm Typical Midband 1 dB Compression
- 1.25:1 Typical VSWR

### **Description**

M/A-COM's AM-176 is a feedback amplifier with high intercept and compression points. This amplifier is packaged in a TO-8 package. Due to the internal power dissipation the thermal rise should be minimized. The ground plane on the PC board should be configured to remove heat from under the package. AM-176 is ideally suited for use where a high intercept, high reliability amplifier is required.

### **Ordering Information**

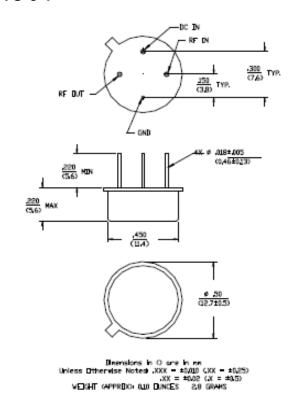
Part Number	Package
AM-176 PIN	TO-8-1
AMC-176 SMA	Connectorized

### Absolute Maximum Ratings <sup>1</sup>

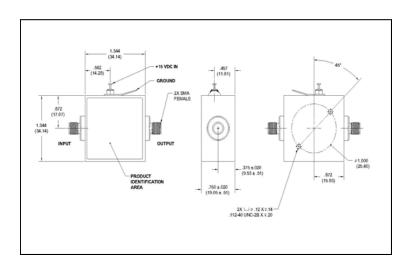
Parameter	Absolute Maximum		
Max. Input Power	+10 dBm		
Vbias	+15.75 V		
Operating Temperature	-55°C to +85°C		
Storage Temperature	-65°C to +125°C		

1. Operation of this device above any one of these parameters may cause permanent damage.

#### TO-8-1



### Outline Drawing: SMA Connectorized



Dimensions are inches (millimeters) ±0.015 (0.38) unless otherwise specified.

- North America Tel: 800.366.2266 Europe Tel: +353.21.244.6400
- India Tel: +91.80.4155721
  China Tel: +86.21.2407.1588
  Visit www.macomtech.com for additional data sheets and product information.

# AM-176 / AMC-176



Cascadable Thin Film Amplifier, 13 dB Gain, 5 - 1000 MHz

Rev. V4

### Electrical Specifications: <sup>2,3</sup> T<sub>A</sub> = -55°C to +85°C Case Temperature

Parameter	Test Conditions	Frequency	Units	Min.	Тур.	Max.
Gain	@+25°C	500 MHz	dB	12.2	13.2	14.2
Frequency Response	_	5 - 1000 MHz	dB	_	_	±1.0
Gain Variation with Temperature	_	5 - 1000 MHz	dB	_	_	±1.0
1 dB Compression	Output Power	5 - 1000 MHz	dBm	+12	_	_
Noise Figure	_	5 - 1000 MHz	dB	_	_	5.0
Reverse Transmission	_	5 - 1000 MHz	dB	_	-17	-14
VSWR	_	5 - 1000 MHz	Ratio	_	_	1.8:1
Output IP <sub>2</sub>	Two-Tone inputs up to 0 dBm	5 - 1000 MHz	dBm	+37	_	_
Output IP <sub>3</sub>	Two-Tone inputs up to 0 dBm	5 - 1000 MHz	dBm	+25	_	_
Vbias	_	_	VDC	+14.5	+15.0	+15.5
Ibias	Vbias = +15.0 VDC	_	mA	_	38	43
Power Dissipation	@ +15 V Bias	_	mW	_	570	_

<sup>2.</sup> All specifications apply when operated at +15 VDC, with 50 ohms source and load impedance.

#### **S-Parameter Data**

Frequency (MHz)	S11 MAG/ANG	S21 MAG/ANG	S12 MAG/ANG	S22 MAG/ANG
5	0.14/151.3	4.59/-168.1	0.13/-0.9	0.12/144.6
10	0.14/168.4	4.67/-175.5	0.13/0.1	0.10/156.3
20	0.14/178.2	4.61/-179.6	0.13/0.0	0.09/166.5
50	0.14/167.9	4.61/174.5	0.13/-0.1	0.09/170.5
100	0.13/161.6	4.58/168.6	0.13/-1.0	0.08/166.8
250	0.12/132.4	4.56/10.1	0.14/-3.5	0.08/149.9
500	0.10/83.9	4.57/119.8	0.15/-9.0	0.07/121.3
750	0.08/39.7	4.52/89.1	0.16/-17.7	0.05/76.1
1000	0.04/-91.4	4.39/58.4	0.16/-28.4	0.07/-9.9

<sup>3.</sup> Heat Sinking: Operation at case temperature above 95°C is not recommended. Heat sinking adequate to dissipate 650 mW must be provided in use.

<sup>•</sup> North America Tel: 800.366.2266 • Europe Tel: +353.21.244.6400 • China Tel: +86.21.2407.1588

<sup>•</sup> India Tel: +91.80.4155721 Visit www.macomtech.com for additional data sheets and product information.

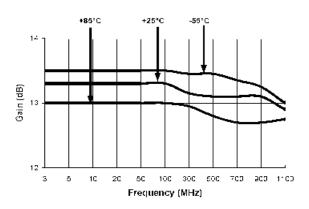


Cascadable Thin Film Amplifier, 13 dB Gain, 5 - 1000 MHz

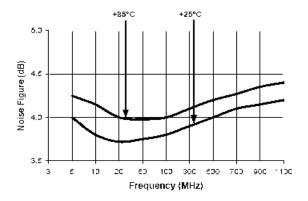
Rev. V4

### **Typical Performance Curves**

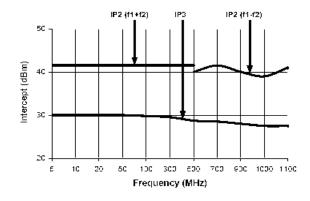
### Gain vs. Frequency



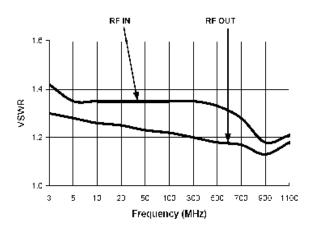
### Noise Figure



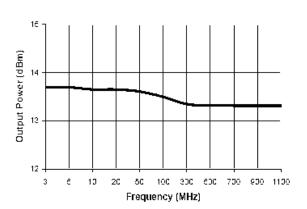
### Intermodulation Intercept



### VSWR vs. Frequency



### 1 dB Compression



typical. Mechanical outline has been fixed Engineering samples Commitment to produce in volume is not gueran etc.

• North America Tel: 800.366.2266 • Europe Tel: +353.21.244.6400

• China Tel: +86.21.2407.1588