AM-184 / AMC-184

Cascadable Thin Film Amplifier, 20 dB Gain, 10 - 2000 MHz

Features

- 20 dB High Gain
- 60 mA Maximum Low Power

Description

M/A-COM's AM-184 is a feedback amplifier with high intercept and compression points. This amplifier is packaged in a TO-8 package. Due to the internal power dissipation the thermal rise should be minimized. The ground plane on the PC board should be configured to remove heat from under the package. AM-184 is ideally suited for use where a high intercept, high reliability amplifier is required.

Ordering Information

Part Number	Package
AM-184 PIN ⁴	TO-8-1
AMC-184 SMA	Connectorized

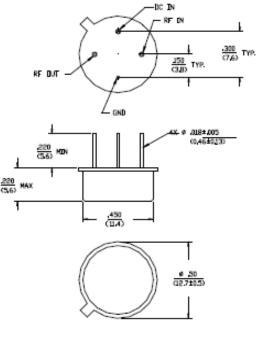
4. Mounting kit part number AU00071 required for PCB applications.

Absolute Maximum Ratings¹

Parameter	Absolute Maximum			
Max. Input Power	+13 dBm			
Vbias	+15.75 V			
Operating Temperature	-55°C to +85°C			
Storage Temperature	-65°C to +125°C			

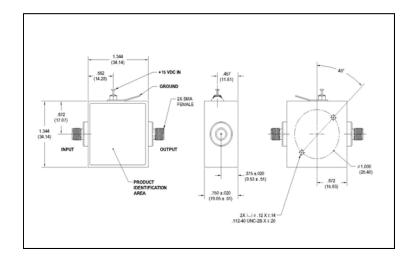
1. Operation of this device above any one of these parameters may cause permanent damage.

TO-8-1



Dinervalants in O ane in na Unless Ditherwise Notest $XX = \pm 0.20$ $XX = \pm 0.20$ $XX = \pm 0.02$ $XX = \pm 0.2$ VEISHT GAPPRIDO 0.10 DUNCES 2.8 GRAMS

Outline Drawing: SMA Connectorized



* Dimensions are inches (millimeters) ±0.015 (0.38) unless otherwise specified.



Rev. V4



1

AM-184 / AMC-184



Cascadable Thin Film Amplifier, 20 dB Gain, 10 - 2000 MHz

Rev. V4

Electrical Specifications: ^{2,3} T_A = -55°C to +85°C Case Temperature

Parameter	Test Conditions	Frequency	Units	Min.	Тур.	Max.
Gain	@+25°C	1000 MHz	dB	19.0	20.0	21.0
Frequency Response	-	10 - 2000 MHz	dB	_	_	±1.5
Gain Variation with Temperature	_	10 - 2000 MHz	dB	—	—	±1.5
1 dB Compression	Output Power	10 - 2000 MHz	dBm	+10	_	_
Noise Figure	_	10 - 2000 MHz	dB	_	_	6.0
Reverse Transmission	—	10 - 2000 MHz	dB	—	-30	-27
VSWR	_	10 - 2000 MHz	Ratio	_	_	2.0:1
Output IP ₂	Two-Tone inputs up to 0 dBm	10 - 2000 MHz	dBm	+30	_	—
Output IP ₃	Two-Tone inputs up to 0 dBm	10 - 2000 MHz	dBm	+20	—	—
Vbias	—	—	VDC	+14.5	+15.0	+15.5
Ibias	Vbias = +15.0 VDC	—	mA	—	52	60
Power Dissipation	@ +15 V Bias	—	mW	—	780	—

2. All specifications apply when operated at +15 VDC, with 50 ohms source and load impedance.

3. Heat Sinking: Operation at case temperature above 95°C is not recommended. Heat sinking adequate to dissipate 1.0 W must be provided in use.

S-Parameter Data

Frequency (MHz)	S11 MAG/ANG	S21 MAG/ANG	S12 MAG/ANG	S22 MAG/ANG
10	0.13/-171.5	10.33/6.2	0.03/4.5	0.10/80.7
20	0.12/-175.9	10.18/0.3	0.03/2.8	0.08/47.2
40	0.12/174.6	10.48/-4.6	0.03/1.4	0.08/7.2
100	0.12/165.0	10.51/-15.7	0.03/-1.8	0.06/-38.9
200	0.12/149.1	10.42/-32.4	0.03/-4.8	0.05/-76.4
500	0.12/105.1	10.13/-79.8	0.03/-12.1	0.10/-131.1
1000	0.12/9.8	9.60/-156.4	0.03/-27.2	0.12/173.5
1500	0.14/-99.8	9.53/126.5	0.02/-51.5	0.14/-89.3
2000	0.28/176.9	9.63/53.4	0.01/-75.0	0.30/-142.7

²

ADVANCED: Data Sheets contain information regarding a product M/A-COM Technology Solutions is considering for development. Performance is based on target specifications, simulated results, and/or prototype measurements. Commitment to develop is not guaranteed.

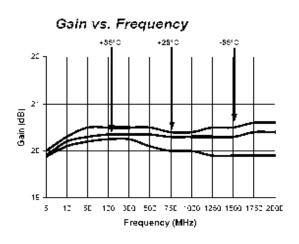
North America Tel: 800.366.2266
Europe Tel: +353.21.244.6400
India Tel: +91.80.4155721
 China Tel: +86.21.2407.1588
Visit www.macomtech.com for additional data sheets and product information.

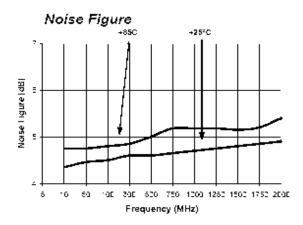
y be available. My CDM Technology Solutions Inc. and its affiliates reserve the right to make changes to the product s, or more allow constained herein without notice.

AM-184 / AMC-184

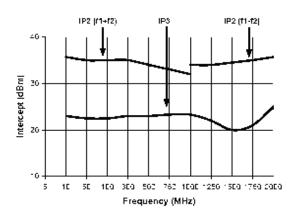
Cascadable Thin Film Amplifier, 20 dB Gain, 10 - 2000 MHz

Typical Performance Curves





Intermodulation Intercept

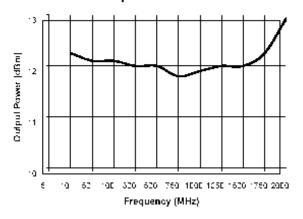




Rev. V4

VSWR vs. Frequency RE IN RF OUT 2.2 1.8 VSWR 1.4 1.0 12 62 · ac 302 502 752 1EaE 1252 1502 1760 20E0 5 Frequency (MHz)

1 dB Compression



• China Tel: +86.21.2407.1588 Visit www.macomtech.com for additional data sheets and product information.

³

ADVANCED: Data Sheets contain information regarding a product M/A-COM Technology Solutions is considering for development. Performance is based on target specifications, simulated results, • North America Tel: 800.366.2266 • Europe Tel: +353.21.244.6400 • India Tel: +91.80.4155721 and/or prototype measurements. Commitment to develop is not guaranteed. PRELIMINARY: Data Sheets contain information regarding a product WA-COM Technology Solutions has under development. Performance is based on engineering as poer ficial project Mochanical outling has been fixed. s specifications are available. W/ COMPerhology/ Solutions Inc. and its affiliates reserve the right to make charges to the product s or morphation contained herein without notice. test data ma typical. Mechanical outline has been fixed. Engineering samples Commitment to produce in volume is not grataneed. v b