Low Noise Amplifier 100 - 600 MHz

Features

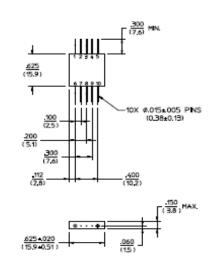
- 2.5 dB Typical Midband Noise Figure
- +23 dBm Typical 1 dB Compression Point
- +32 dBm Typical Third Order Intercept

Description

M/A-COM's AM-191 is a coupler feedback amplifier with high intercept and compression points. The use of coupler feedback minimizes noise figure and current in a high intercept amplifier. This amplifier is packaged in a flatpack. Due to the internal power dissipation the thermal rise minimized. The ground plane on the PC board should be configured to remove heat from under the package. AM-191 is ideally suited for use where a low noise, high reliability amplifier is required.



Rev. V3



Dimensions in 0 are in mm Unless Otherwise Noted: XXX = x0.010 (XX = x0.25) XX = x0.012 (X = x0.5) WEIGHT (APPROX): 0.12 OUNCES 3.4 GRAMS

| Parameter | Test Conditions | Frequency | Units | Min. | Тур. | Max. |
|------------------------------------|-------------------------------|--------------------------------|----------------|-------|-------|----------------|
| Gain | @+25°C | 250 MHz | dB | 23.0 | 23.5 | 24.0 |
| Frequency Response | _ | 100 - 600 MHz | dB | — | _ | ±1.0 |
| Gain Variation with Temperature | - | 100 - 600 MHz | dB | _ | _ | +1.0 |
| 1 dB Compression | Output Power | 100 - 600 MHz | dBm | +20 | _ | _ |
| Noise Figure | _ | 100 - 600 MHz | dB | - | - | 4.5 |
| Reverse Transmission | _ | 100 - 600 MHz | dB | _ | -30 | -28 |
| VSWR | _ | 100 - 600 MHz 200 - 500 MHz | Ratio Ratio | _ | _ | 2.5:1 2.0:1 |
| Output IP ₂ | Two-Tone inputs up to +10 dBm | 100 - 600 MHz | dBm | +38 | _ | — |
| Output IP ₃ | Two-Tone inputs up to +10 dBm | 100 - 600 MHz | dBm | +28 | _ | _ |
| Vbias | — | _ | VDC | +14.5 | +15.0 | +15.5 |
| Ibias | Vbias = +15.0 VDC | _ | mA | _ | 77 | 95 |
| Power Dissipation | @ +15 V Bias | — | mW | | 1155 | — |

FP-3

Electrical Specifications: ^{1,2} T_A = -55°C to +85°C Case Temperature

1. All specifications apply when operated at +15 VDC, with 50 ohms source and load impedance.

2. Heat Sinking: Operation at case temperature above 95°C is not recommended. Heat sinking adequate to dissipate 1.25W must be provided in use.

ADVANCED: Data Sheets contain information regarding a product M/A-COM Technology Solutions is considering for development. Performance is based on target specifications, simulated results, and/or prototype measurements. Commitment to develop is not guaranteed. PRELIMINARY: Data Sheets contain information regarding a product M/A-COM Technology

North America Tel: 800.366.2266
Europe Tel: +353.21.244.6400
India Tel: +91.80.4155721
China Tel: +86.21.2407.1588

Visit www.macomtech.com for additional data sheets and product information.

Solutions has under development. Performance is based on engineering tests. Specifications are typical. Mechanical outline has been fixed. Engineering samples indo test or a may be available Commitment to produce in volume is not guaranteed.

1

may be available. MA-COM Technology Solutions more and its affiliates reserve the right to make Changes to the product sporin formation contained herein without notice.



Low Noise Amplifier 100 - 600 MHz

S-Parameter Data

| Frequency (MHz) | S11 MAG/ANG | S21 MAG/ANG | S12 MAG/ANG | S22 MAG/ANG |
|--------------------|----------------|----------------|----------------|----------------|
| 100 | 0.33/-115.7 | 14.54/-143.3 | 0.02/-143.4 | 0.20/-171.1 |
| 150 | 0.25/-128.6 | 15.35/167.9 | 0.02/-168.5 | 0.25/121.6 |
| 200 | 0.17/-148.7 | 15.32/133.1 | 0.02/-130.5 | 0.27/8.5 |
| 250 | 0.16/-165.8 | 15.47/103.0 | 0.01/96.3 | 0.29/-43.6 |
| 300 | 0.16/177.3 | 15.07/76.5 | 0.01/63.3 | 0.29/-79.5 |
| 350 | 0.17/165.0 | 14.37/51.7 | 0.01/30.8 | 0.26/-109.7 |
| 400 | 0.18/157.2 | 14.16/27.6 | 0.01/0.9 | 0.24/-140.3 |
| 500 | 0.21/176.3 | 14.33/-17.6 | 0.02/-44.7 | 0.21/-4.6 |
| 600 | 0.30/-174.0 | 15.11/-68.9 | 0.02/-86.9 | 0.23/-59.4 |

Pin Configuration

| Pin No. | Function | Pin No. | Function |
|---------|----------|---------|----------|
| 1 | RF OUT | 6 | RF IN |
| 2 | GND | 7 | GND |
| 3 | GND | 8 | GND |
| 4 | GND | 9 | GND |
| 5 | VDC | 10 | GND |

Absolute Maximum Ratings ³

| Parameter | Absolute Maximum | | |
|-----------------------|------------------|--|--|
| Max. Input Power | +10 dBm | | |
| Vbias | +15.75 V | | |
| Operating Temperature | -55°C to +85°C | | |
| Storage Temperature | -65°C to +125°C | | |

3. Operation of this device above any one of these parameters may cause permanent damage.

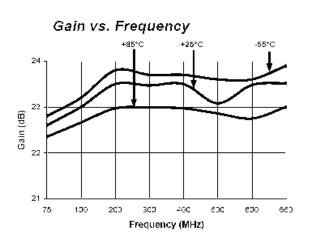
2

ADVANCED: Data Sheets contain information regarding a product M/A-COM Technology Solutions is considering for development. Performance is based on target specifications, simulated results, and/or prototype measurements. Commitment to develop is not guaranteed. PRELIMINARY: Data Sheets contain information regarding a product M/A-COM Technology Solutions has under development. Performance is based on engineering tests. Specifications are typical. Mechanical outline has been fixed. Engineering samples in or portionary becaulable. Commitment to produce in volume is not guaranteed.

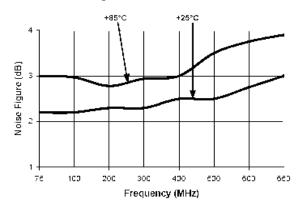
AM-191

Low Noise Amplifier 100 - 600 MHz

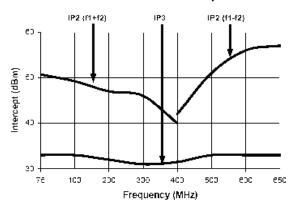


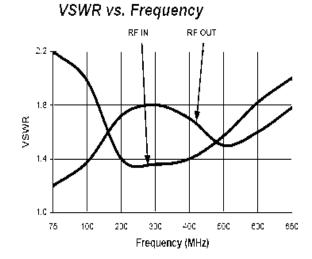


Noise Figure

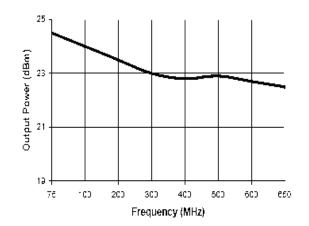


Intermodulation Intercept





1 dB Compression



Ordering Information

| Part Number | Package |
|-------------|----------|
| AM-191 PIN | Flatpack |

3

ADVANCED: Data Sheets contain information regarding a product M/A-COM Technology Solutions is considering for development. Performance is based on target specifications, simulated results, and/or prototype measurements. Commitment to develop is not guaranteed. PRELIMINARY: Data Sheets contain information regarding a product M/A-COM Technology Solutions has under development. Performance is based on engineering tests. Specifications are

may be available

cn: ng

typical. Mechanical outline has been fixed. Engineering samples

Commitment to produce in volume is not gu

Visit www.macomtech.com for additional data sheets and product information.

ormation contained herein without notice.

MA-COM Technology Solutions no and its affiliates reserve the right to make



Rev. V3