

Wide Band Termination Insensitive Mixer

Rev. V2

Features

- LO 50 TO 4800 MHz
- RF 50 TO 4800 MHz
- IF 50 TO 3000 MHz
- LO DRIVE +10 dBm (NOMINAL)
- HIGH INTERCEPT +18 dBm (TYP.)


Description

The CSM5T is a termination insensitive mixer, designed for use in military, wireless, and test equipment applications. The design utilizes Schottky bridge quad diodes, broadband ferrite baluns and internal loads to provide excellent performance without degradation due to external VSWR mismatches. The use of high temperature solder and welded assembly processes used internally makes it ideal for use in semi-automated and automated assembly. Environmental screening available to MIL-STD-883, MIL-STD-202, or MIL-DTL-28837, consult factory.

Ordering Information

Part Number	Package
CSM5T	Surface Mount

Product Image



Electrical Specifications: $Z_0 = 50\Omega$ Lo = +10 dBm (Downconverter application only)

Parameter	Took Conditions	Units	Typical	Guaranteed	
Parameter	Test Conditions			+25°C	-40° to +85°C
SSB Conversion Loss (max) & SSB Noise Figure (max)	$fR = 0.05 \text{ to } 1.5 \text{ GHz}, fL = 0.05 \text{ to } 1.5 \text{ GHz}, fI = 0.05 \text{ to } 1.5 \text{ GHz} \\ fR = 1.5 \text{ to } 3.0 \text{ GHz}, fL = 1.5 \text{ to } 3.0 \text{ GHz}, fI = 0.05 \text{ to } 3.0 \text{ GHz} \\ fR = 3.0 \text{ to } 4.8 \text{ GHz}, fL = 3.0 \text{ to } 4.8 \text{ GHz}, fI = 0.05 \text{ to } 3.0 \text{ GHz} \\ \end{cases}$	dB dB dB	7.2 8.0 8.8	8.5 9.3 11.5	9.0 9.8 12.0
L - R Isolation (min)	fL = 0.05 to 1.0 GHz $fL = 1.0$ to 4.8 GHz	dB dB	35 32	25 23	23 21
L - I Isolation (min)	fL = 0.05 to 1.0 GHz $fL = 1.0$ to 4.8 GHz	dB dB	40 35	32 22	30 20
R - I Isolation (min)	fR = 0.05 to 2.0 GHz fR = 2.0 to 4.8 GHz	dB dB	30 20		
1 dB Conversion Comp.	fL= +10 dBm	dBm	+7		
Input IP3	fL = 0.5 to 4.8 GHz, $fI = 0.05$ to 2.5 GHz, $fR = 0.5$ to 4.8 GHz	dBm	+18		
R-Port VSWR	fR = 0.05 to 4.8 GHz		2.0:1		
L-Port VSWR	fL = 0.05 to 4.8 GHz		2.0:1		
I-Port VSWR	fI = 0.05 to 3.0 GHz		2.0:1		

ADVANCED: Data Sheets contain information regarding a product M/A-COM Technology Solutions is considering for development. Performance is based on target specifications, simulated results, and/or prototype measurements. Commitment to develop is not guaranteed.

[•] North America Tel: 800.366.2266 • Europe Tel: +353.21.244.6400

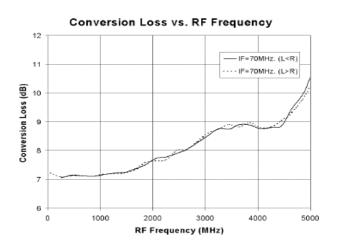
[•] India Tel: +91.80.4155721 • China Tel: +86.21.2407.1588 Visit www.macomtech.com for additional data sheets and product information.

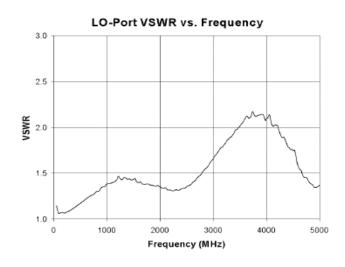


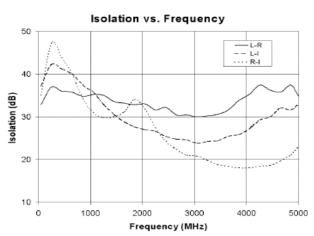
Wide Band Termination Insensitive Mixer

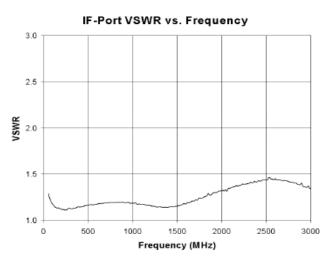
Rev. V2

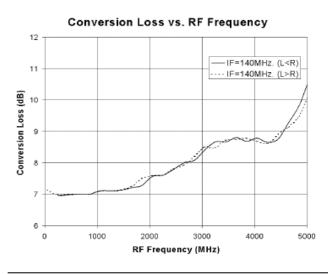
Typical Performance Curves

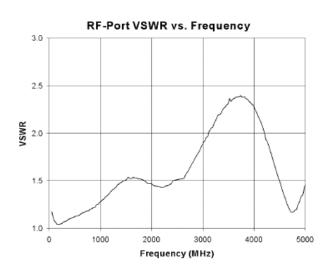












ADVANCED: Data Sheets contain information regarding a product M/A-COM Technology Solutions is considering for development. Performance is based on target specifications, simulated results, and/or prototype measurements. Commitment to develop is not guaranteed.

and/or prototype measurements. Commitment to develop is not guaranteed.

PRELIMINARY: Data Sheets contain information regarding a product M/A-COM Technology
Solutions has under development. Performance is based on engineering tests. Specifications are typical. Mechanical outline has been fixed. Engineering samples and or rest up a may be a vailable.

- India Tel: +91.80.4155721
 China Tel: +86.21.2407.1588
 Visit www.macomtech.com for additional data sheets and product information.

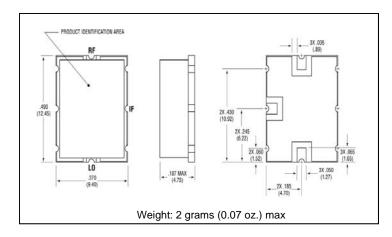
Commitment to produce in volume is not du



Wide Band Termination Insensitive Mixer

Rev. V2

Outline Drawing: Surface Mount *



Dimensions are inches (millimeters) ±0.015 (0.38) unless otherwise specified.

Absolute Maximum Ratings

Parameter	Absolute Maximum		
Operating Temperature	-54°C to +85°C		
Storage Temperature	-65°C to +100°C		
Peak Input Power	+20 dBm max @ +25°C +17 dBm max @ +85°C		
Peak Input Current	50 mA DC		

typical. Mechanical outline has been fixed. Engineering samples

Commitment to produce in volume is not gui

[•] India Tel: +91.80.4155721