LG1 / SMLG1

TO-8 Thin-Film Linearizer



Rev. V2

Features

- AVAILABLE IN SURFACE MOUNT
- WIDE TEMPERATURE OPERATION
- YIELDS LINEAR ATTENUATION (dB) FOR
- LINEAR CONTROL VOLTAGE

Ordering Information

Part Number	Package
LG1	TO-8
SMLG1	Surface Mount
CLG1 **	SMA Connectorized

** The connectorized version is not RoHs compliant.

Linearity Specifications: Frequency: 10 - 1000 MHz, attenuation range: 3 to 20 dB

Temperature	Units	Typical	Guaranteed Max.
25°C	dB	< ±1.0	±1.5
-54°C to +85°C	dB	< ±1.5	±2.0


Typical Current Drain

	Units	Control Voltage= -10 V (Min. Attenuation)`	Control Voltage= 0 V (Max. Attenuation)
V- V+ V _{CON}	mA mA mA	5 24 15	5 11 2.5
Combination of LG1 Plus G1 V- V+ V _{CON}	mA mA mA	5 31 15	5 21 2.5

Weight approximately 2.0 grams (0.07 oz.)

- 1
- 1

- ADVANCED: Data Sheets contain information regarding a product M/A-COM Technology Solutions is considering for development. Performance is based on target specifications, simulated results, and/or prototype measurements. Commitment to develop is not guaranteed. PRELIMINARY: Data Sheets contain information regarding a product M/A-COM Technology Solutions has under development. Performance is based on engineering tests. Specifications are typical. Mechanical outline has been fixed. Engineering samples motor neutronarmative available. *Mi*
 - North America Tel: 800.366.2266
 Europe Tel: +353.21.244.6400
 India Tel: +91.80.43537383
 China Tel: +86.21.2407.1588
 - Visit www.macomtech.com for additional data sheets and product information.



le. MA-COM Technology Solutions nor and its affiliates reserve the right to make Changes to the product sjohn ormation contained herein without notice.

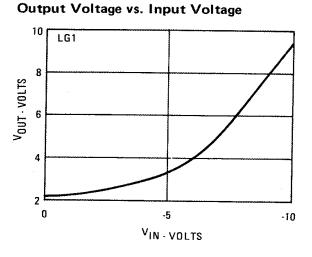
LG1 / SMLG1

TO-8 Thin-Film Linearizer

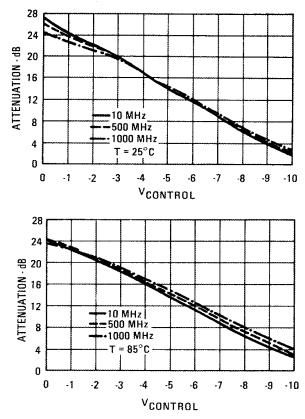


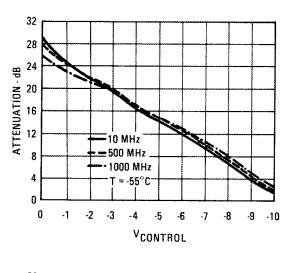
Rev. V2

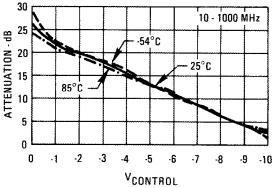
Typical Performance Curves

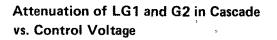


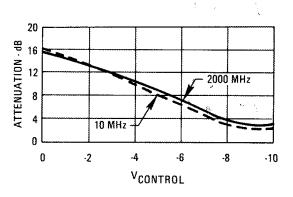
Attenuation of LG1 and G1 in Cascade vs. Control Voltage











2

ADVANCED: Data Sheets contain information regarding a product M/A-COM Technology Solutions is considering for development. Performance is based on target specifications, simulated results, and/or prototype measurements. Commitment to develop is not guaranteed. PRELIMINARY: Data Sheets contain information regarding a product M/A-COM Technology Solutions has under development. Performance is based on engineering tests. Specifications are typical. Mechanical outline has been fixed. Engineering samples melor net user may be available. Commitment to produce in volume is not guaranteed.

North America Tel: 800.366.2266
 Europe Tel: +353.21.244.6400
 India Tel: +91.80.43537383
 Visit www.macomtech.com for additional data sheets and product information.

Reliable. M/A-COM Technology Solutions morar dits if filiates reserve the right to make Changes to the procled is bolin ormation contained herein without notice.

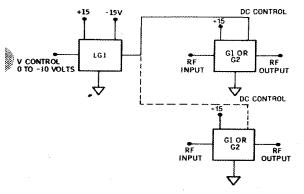


TO-8 Thin-Film Linearizer

Rev. V2

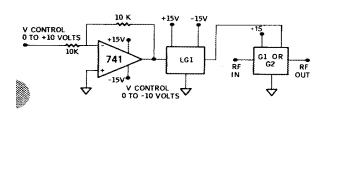
Absolute Maximum Ratings

Parameter	Absolute Maximum
Storage Temperature	-62°C to +125°C
Maximum Case Temperature	125ºC
Maximum DC Voltage	+17 Volts
"S" Series Burn-in Temperature (Case)	125ºC

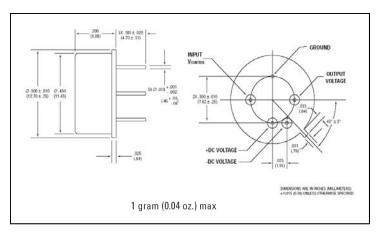


The LG1 can drive two G1's or G2's as shown above. The LG1 has a response time of 30 μ s over its entire band of control voltage. The response time of the G1 or G2 is typically 60-100 µs.

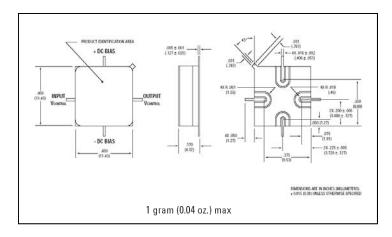
If a positive control voltage is desired the following circuit may be used. The op-amp buffer can also generate a very low source resistance in the order of thousands of an ohm.



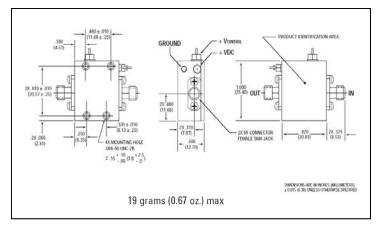
Outline Drawing: TO-8



Outline Drawing: Surface Mount



Outline Drawing: SMA Connectorized



ADVANCED: Data Sheets contain information regarding a product M/A-COM Technology Solutions is considering for development. Performance is based on target specifications, simulated results, and/or prototype measurements. Commitment to develop is not guaranteed. PRELIMINARY: Data Sheets contain information regarding a product M/A-COM Technology Solutions has under development. Performance is based on engineering tests. Specifications are typical. Mechanical outline has been fixed. Engineering samples Commitment to produce in volume is not duranteed. ailable M/A-COM Technology Soutions no and its affiliates reserve the right to make

- North America Tel: 800.366.2266 Europe Tel: +353.21.244.6400 • India Tel: +91.80.43537383 • China Tel: +86.21.2407.1588
- Visit www.macomtech.com for additional data sheets and product information.

ined herein without notice.

ormation opn

chi ng

3