

## Surface Mount Zero Bias Schottky Detector Diodes

M/A-COM Products Rev. V6

#### **Features**

- Designed for High Volume, Low Cost Detector **Applications**
- Available in Single, Series Pair and **Unconnected Pair Configurations**
- Small Profile Surface Mount Packages
- Tape and Reel Deliverable
- Lead Free (RoHS Compliant) Equivalents Available With 260 Deg. C Reflow Capability

## **Description and Applications**

The MA4E2200 series are Silicon zero bias P-type detector diodes assembled in low cost surface mount plastic packages. They are designed for usage in a wide variety of detector applications.

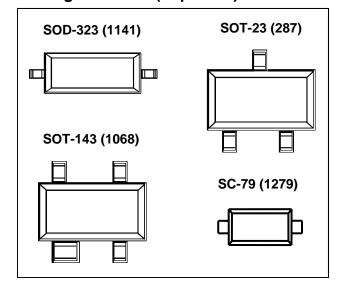
The MA4E2200 series of zero bias detector diodes are available in the SOT-23 (case style 287) in series pair configurations, SOD-323 (case style 1141), SC-79 (1279) in a single configuration, and the SOT-143 ( case style 1068) in a reverse unconnected pair configuration.

The part number consists of the base number MA4E2200, followed by the wiring configuration (A, B, D, E), the package style (287, 1068, 1141) and a "T" for tape and reel. The SC-79 part number is MADS-002200-12790T.

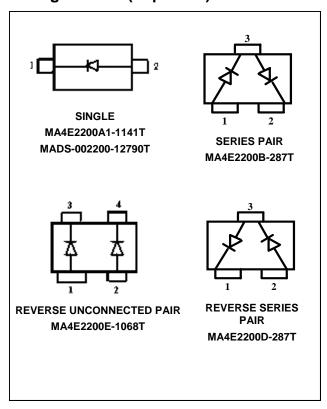
These parts are offered with Sn/Pb plating, as well as with 100 % matte Sn plating on the RoHs compliant part numbers.

The small diode package size and moderate parasitics make these parts attractive for Low Leakage Limiters and RF Temperature Compensated Envelope Detectors for RF ID Tags Applications up to 4 GHz.

### Package Outlines (Topviews)



### **Configurations (Topviews)**



- **ADVANCED:** Data Sheets contain information regarding a product M/A-COM Technology Solutions is considering for development. Performance is based on target specifications, simulated results, and/or prototype measurements. Commitment to develop is not guaranteed.

  PRELIMINARY: Data Sheets contain information regarding a product M/A-COM Technology Solutions has under development. Performance is based on engineering tests. Specifications are typical. Mechanical outline has been fixed. Engineering samples and/or test data may be available. Commitment to produce in volume is not guaranteed.
- North America Tel: 800.366.2266 Europe Tel: +353.21.244.6400
- India Tel: +91.80.4155721 • China Tel: +86.21.2407.1588 Visit www.macomtech.com for additional data sheets and product information.

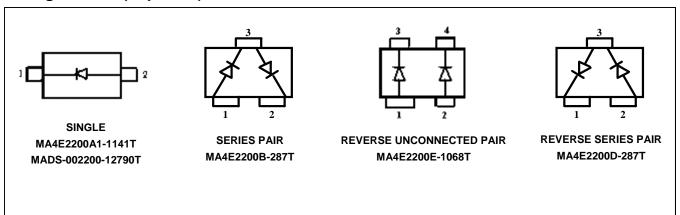
M/A-COM Technology Solutions Inc. and its affiliates reserve the right to make changes to the product(s) or information contained herein without notice.



# Surface Mount Zero Bias Schottky Detector Diodes

M/A-COM Products Rev. V6

## **Configurations (Top View)**



## **Standard Part Numbers and RoHS Equivalents**

| Standard Part Number | RoHS Compliant Part Number | Package Style |
|----------------------|----------------------------|---------------|
| N/A                  | MA4E2200A1-1141T           | SOD-323       |
| MA4E2200B-287T       | MA4E2200B1-287T            | SOT-23        |
| MA4E2200D-287T       | MA4E2200D1-287T            | SOT-23        |
| MA4E2200E-1068T      | MA4E2200E1-1068T           | SOT-143       |
| N/A                  | MADS-002200-1279OT         | SC-79         |

- North America Tel: 800.366.2266 Europe Tel: +353.21.244.6400
- India Tel: +91.80.4155721 Visit www.macomtech.com for additional data sheets and product information.
- China Tel: +86.21.2407.1588



# Surface Mount Zero Bias Schottky Detector Diodes

M/A-COM Products Rev. V6

# Maximum Ratings @ +25 °C (Unless Otherwise Defined) 1,2

| Parameter   | Unit | Maximum Ratings |
|---|------|-----------------|
| Operating Temperature                                       | °C   | -65 to +125     |
| Storage Temperature   | °C   | -65 to +150     |
| Junction Temperature  | °C   | +175            |
| RF Incident Power (CW)                                      | mW   | 75              |
| Reverse Voltage @ 25 °C                                     | V    | 1.5 V           |
| Electrostatic Discharge ( ESD ) Classification <sup>3</sup> | -    | Class 0         |

- 1. Operation above any one of the above parameters may cause permanent damage.
- 2. Please refer to Application Note M538 for Surface Mounting Instructions
- 3. Human Body Model

## Electrical Specifications @ +25 °C

| Parameter                 | Condition               | Symbol         | Specification     |
|---------------------------|-------------------------|----------------|-------------------|
| Reverse Voltage Breakdown | I <sub>R</sub> = 100 μA | V <sub>b</sub> | 1.5 V min.        |
| Forward Voltage           | I <sub>F</sub> = 0.1 mA | V <sub>F</sub> | 60 – 120 mV max.  |
| Forward Voltage           | I <sub>F</sub> = 1 mA   | V <sub>F</sub> | 150 - 220 mV max. |
| Total Capacitance         | V <sub>R</sub> = 0.15 V | $\Delta_{C_T}$ | .25 pF typical    |
| Delta Forward Voltage     | I <sub>F</sub> = 1 mA   | V <sub>F</sub> | 10 mV max.        |
| Video Resistance          |                         | R <sub>V</sub> | 7000 Ω typical    |

ADVANCED: Data Sheets contain information regarding a product M/A-COM Technology Solutions is considering for development. Performance is based on target specifications, simulated results, and/or prototype measurements. Commitment to develop is not guaranteed. PRELIMINARY: Data Sheets contain information regarding a product M/A-COM Technology Solutions has under development. Performance is based on engineering tests. Specifications are typical. Mechanical outline has been fixed. Engineering samples and/or test data may be available. Commitment to produce in volume is not guaranteed.

North America Tel: 800.366.2266
 India Tel: +91.80.4155721
 Europe Tel: +353.21.244.6400
 China Tel: +86.21.2407.1588

India Tel: +91.80.4155721

• China Tel: +86.21.2407.1588

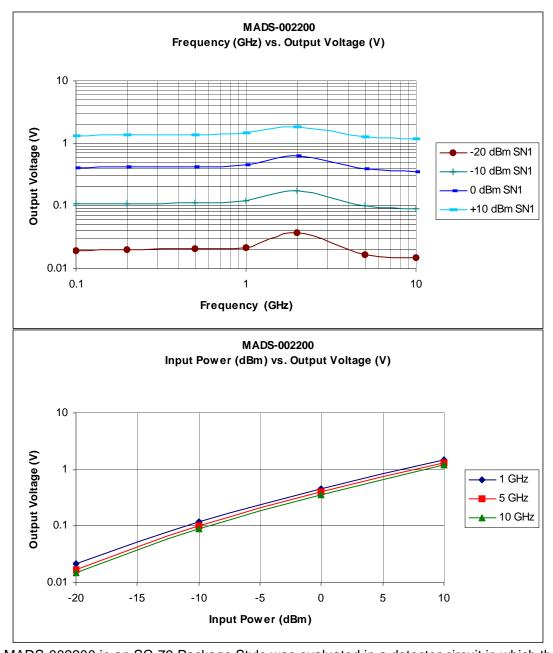
Visit www.macomtech.com for additional data sheets and product information.



Surface Mount Zero Bias Schottky Detector Diodes

M/A-COM Products Rev. V6

# **Applications Section**



The MADS-002200 in an SC-79 Package Style was evaluated in a detector circuit in which the Schottky diode terminates a 50 Ohm transmission line on a duroid substrate. The SC-79 packaged diode was attached to the terminal of a 3.5mm connector and the output voltage was measured through a bias tee on a voltmeter. Matching was not attempted.

The voltage peak at 2 GHz is due to a resonance of the SC-79 package inductance with the diode junction capacitance. This condition results in higher RF voltage across the diode junction.

M/A-COM Technology Solutions Inc. and its affiliates reserve the right to make

**ADVANCED:** Data Sheets contain information regarding a product M/A-COM Technology Solutions is considering for development. Performance is based on target specifications, simulated results, and/or prototype measurements. Commitment to develop is not guaranteed.

PRELIMINARY: Data Sheets contain information regarding a product M/A-COM Technology Solutions has under development. Performance is based on engineering tests. Specifications are typical. Mechanical outline has been fixed. Engineering samples and/or test data may be available. Commitment to produce in volume is not guaranteed.

North America Tel: 800.366.2266

<sup>•</sup> Europe Tel: +353.21.244.6400

<sup>•</sup> India Tel: +91.80.4155721 • China Tel: +86.21.2407.1588 Visit www.macomtech.com for additional data sheets and product information.

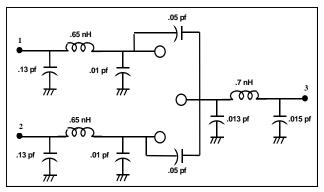


# Surface Mount Zero Bias Schottky Detector Diodes

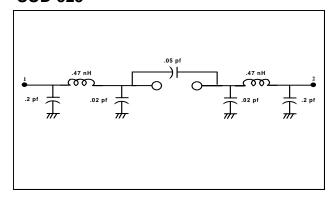
M/A-COM Products Rev. V6

### **Equivalent Circuit Parasitics**

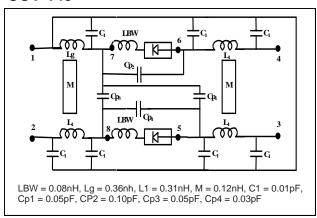
#### **SOT-23**



#### **SOD-323**



#### **SOT-143**



typical. Mechanical outline has been fixed. Engineering samples and/or test data may be available. Commitment to produce in volume is not guaranteed.

M/A-COM Technology Solutions Inc. and its affiliates reserve the right to make changes to the product(s) or information contained herein without notice.

**ADVANCED:** Data Sheets contain information regarding a product M/A-COM Technology Solutions is considering for development. Performance is based on target specifications, simulated results, and/or prototype measurements. Commitment to develop is not guaranteed.

PRELIMINARY: Data Sheets contain information regarding a product M/A-COM Technology
Solutions has under development. Performance is based on engineering tests. Specifications are

<sup>•</sup> North America Tel: 800.366.2266 • Europe Tel: +353.21.244.6400

<sup>•</sup> India Tel: +91.80.4155721 • China Tel: +86.21.2407.1588 Visit www.macomtech.com for additional data sheets and product information.

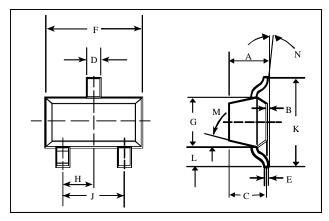


# Surface Mount Zero Bias Schottky Detector Diodes

M/A-COM Products Rev. V6

## **Case Styles**

#### **SOT-23**

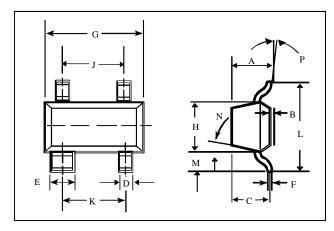


### SOT-23 (Case Style 287)

|      | INCHES                |       | MILLIM | ETERS  |
|------|-----------------------|-------|--------|--------|
| DIM. | MIN.                  | MAX.  | MIN.   | MAX.   |
| Α    | _                     | 0.048 | _      | 1.22   |
| В    | =                     | 0.008 | =      | 0.20   |
| С    | =                     | 0.040 | =      | 1.00   |
| D    | 0.013                 | 0.020 | 0.35   | 0.50   |
| Е    | 0.003                 | 0.006 | 0.08   | 0.15   |
| F    | 0.110                 | 0.119 | 2.80   | 3.00   |
| G    | 0.047                 | 0.056 | 1.20   | 1.40   |
| Н    | 0.037 typical         |       | 0.95 t | ypical |
| J    | 0.075 typical         |       | 1.90 t | ypical |
| K    | _                     | 0.103 | _      | 2.60   |
| L    | =                     | 0.024 | -      | 0.60   |
| DIM. | GRADIENT              |       |        |        |
| М    | 10° max. <sup>3</sup> |       |        |        |
| N    | 2°30°                 |       |        |        |

3. Applicable on all sides

### **SOT-143**



## **SOT-143 (Case Style 1068)**

|      | INCHES        |       | MILLIM       | ETERS  |
|------|---------------|-------|--------------|--------|
| DIM. | MIN.          | MAX.  | MIN.         | MAX.   |
| Α    | -             | 0.044 | -            | 1.10   |
| В    | -             | 0.004 | -            | 0.10   |
| С    | -             | 0.040 | -            | 1.00   |
| D    | 0.013         | 0.020 | 0.35         | 0.50   |
| Е    | 0.030         | 0.035 | 0.75         | 0.90   |
| F    | 0.003         | 0.006 | 0.08         | 0.15   |
| G    | 0.110         | 0.119 | 2.80         | 3.00   |
| Н    | 0.047         | 0.056 | 1.20         | 1.40   |
| J    | 0.075 typical |       | 1.90 typical |        |
| K    | 0.075 typical |       | 1.90 t       | ypical |
| L    | -             | 0.103 | -            | 2.6    |
| М    | -             | 0.024 | -            | 0.6    |
| DIM. | GRADIENT      |       |              |        |
| N    | 10° max. 4    |       |              |        |
| Р    | 2° 30°        |       |              |        |

4. Applicable on all sides

M/A-COM Technology Solutions Inc. and its affiliates reserve the right to make changes to the product(s) or information contained herein without notice.

**ADVANCED:** Data Sheets contain information regarding a product M/A-COM Technology Solutions is considering for development. Performance is based on target specifications, simulated results, and/or prototype measurements. Commitment to develop is not guaranteed.

PRELIMINARY: Data Sheets contain information regarding a product M/A-COM Technology
Solutions has under development. Performance is based on engineering tests. Specifications are typical. Mechanical outline has been fixed. Engineering samples and/or test data may be available. Commitment to produce in volume is not guaranteed.

North America Tel: 800.366.2266 • Europe Tel: +353.21.244.6400

<sup>•</sup> India Tel: +91.80.4155721 • China Tel: +86.21.2407.1588 Visit www.macomtech.com for additional data sheets and product information.

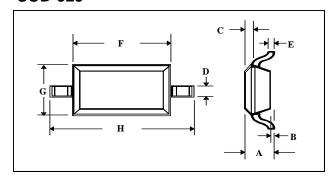


## Surface Mount Zero Bias Schottky Detector Diodes

M/A-COM Products Rev. V6

## Case Styles (Cont'd)

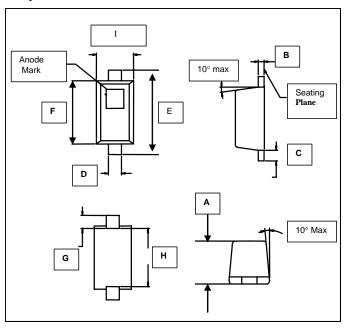
#### **SOD-323**



### SOD-323 (Case Style 1141)

|      | INCHES |       | MILLIM | ETERS |
|------|--------|-------|--------|-------|
| DIM. | MIN.   | MAX.  | MIN.   | MAX.  |
| Α    | =      | 0.043 | -      | 1.1   |
| В    | -      | 0.004 | 1      | 0.1   |
| С    | =      | 0.008 | =      | 0.2   |
| D    | 0.010  | 0.016 | 0.25   | 0.4   |
| Е    | 0.003  | 0.006 | 0.08   | 0.15  |
| F    | 0.063  | 0.075 | 1.6    | 1.9   |
| G    | 0.045  | 0.057 | 1.15   | 1.45  |
| Н    | 0.091  | 0.106 | 2.3    | 2.7   |

## **SC-79 Top View**



## SC-79 (Case Style 1279)

|      | INCHES |       | MILLIM | ETERS |
|------|--------|-------|--------|-------|
| DIM. | MIN.   | MAX.  | MIN.   | MAX.  |
| Α    | 0.020  | 0.028 | 0.50   | 0.71  |
| В    | 0.003  | 0.008 | 0.08   | 0.20  |
| С    | 0.006  | 0.010 | 0.15   | 0.25  |
| D    | 0.010  | 0.014 | 0.25   | 0.36  |
| Е    | 0.059  | 0.067 | 0.08   | 0.15  |
| F    | 0.043  | 0.051 | 1.10   | 1.30  |
| G    | 0.011  | 0.012 | 0.28   | 0.30  |
| Н    | 0.037  | 0.043 | 0.94   | 1.09  |
| I    | 0.027  | 0.035 | 0.68   | 0.96  |

**ADVANCED:** Data Sheets contain information regarding a product M/A-COM Technology Solutions is considering for development. Performance is based on target specifications, simulated results,

<sup>•</sup> India Tel: +91.80.4155721

<sup>•</sup> North America Tel: 800.366.2266 • Europe Tel: +353.21.244.6400

<sup>•</sup> China Tel: +86.21.2407.1588

Visit www.macomtech.com for additional data sheets and product information.