

Stripline PIN Diode Switch Modules

Features

- Broadband 50 Ohms Design Through X Band
- High Power Capacity
- Voltage Ratings to 1000V
- Fast Switching Speeds
- Hermetically Sealed Package
- RoHS Compliant

Description

This series of M/ACOM semiconductor products is hermetically sealed strip-line package PIN diode designed to drop into a 50 ohm strip-line circuit without external matching. The MA4P504-144 can be used as SPST reflective switches and are useful in applications from VHF through X Band. Several modules are provided with different power and switching speed capability.

This series of strip-line switch modules consist of shunt mounted passivated PIN diodes in hermetic strip-line packages. These modules are optimized for 50 ohm micro-strip and strip-line circuits. The MA4P504-144 series modules maybe operated as a switch by applying the appropriate forward and reverse DC excitation. They can also be used as attenuators by varying the forward DC current.

Applications

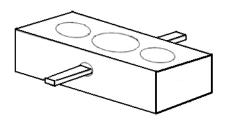
The MA4P504-144 broadband shunt-mounted PIN diode features a shunt-mounted PIN chip with an appropriate series inductance to produce a matched low pass filter structure at zero or reverse bias condition. By applying +10mA to +100mA to center conductor the diode's impedance changes to a low-impedance inductive short causing the diode to reflect RF power. The forward bias current (+10mA to +100mA) must be applied in order to achieve high isolation.

Absolute Maximum Ratings¹ @ $T_A = +25$ °C (unless otherwise specified)

Parameter	Absolution Max.		
Voltage	Voltage Rating		
Operating Temperature	- 65°C to +150°C		
Storage Temperature	-65°C to +175°C		
Power Dissipation	Pdiss= <u>150°C-T ambient</u> Thermal Resistance		

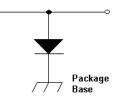
1. Operation of this device above any one of these parameters may cause permanent damage.

Stripline Packages



ODS-144

Internal Wiring Diagram



Specifications subject to change without prior notification.

1

- ADVANCED: Data Sheets contain information regarding a product M/A-COM Technology Solutions is considering for development. Performance is based on target specifications, simulated results, **Europe** Tel: 44.1908.574.200 / Fax: 44.
 - Asia/Pacific Tel 81.44.844.8296 / Fax: 81.44.844.8298
 Visit www.macomtech.com for additional data sheets and product information.

and/or prototype measurements. Commitment to develop is not guaranteed. **PRELIMINARY:** Data Sheets contain information regarding a product M/A-COM Technology Solutions has under development. Performance is based on engineering tests. Specifications are typical. Mechanical outline has been fixed. Engineering samples and/or test data may be available. Commitment to produce in volume is not guaranteed.

 M/A-COM Technology Solutions Inc. and its affiliates reserve the right to make changes to the product(s) or information contained herein without notice.

V1



Stripline PIN Diode Switch Modules

V1

Specifications @ Tambient = + 25°C

Part Number ¹	Typical Frequency (GHz)	Typical Insertion ² Loss @ V _R	Typical Isolation @ I _F	Minimum Reverse Voltage ⁴	Maximum Thermal Resistance (°C/W)	Nominal Switching Speed (nS)	
	(0112)	(dB)	(dB)	Voltage V _R (Volts)		RF Off to RF On	RF On to RF Off
MA4P504-144	4-8 ²	0.50dB @0V	20dB @ 100mA	500	20	150	30

1. All models have cathode heatsink

2. Maximum SWR is 1.5:1 at specified insertion loss condition.

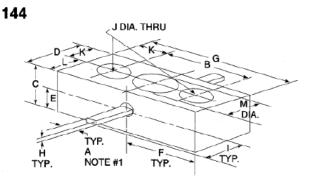
3. Maximum reverse current is 10µA at specified voltage rating.

Environmental Ratings (Per MIL-STD 750)

The following table is recommended for Group B and C testing for TX, TXV level screening.

Inspection	Method	Condition	
Storage Temperature	1031	See Maximum Ratings	
Operating Temperature		See Maximum Ratings	
Temperature Cycling	1051	5 cycles - 65°' to + 150°C	
Shock	2016	500 g's	
Vibration	2056	15 g's	
Constant Acceleration	2006	20,000 g's	
Humidity	1021	10 days	

Outline Drawing



	INCHES		MILLIMETERS		
DIM.	MIN.	MAX.	MIN.	MAX.	
Α	0.022 NOMINAL		0.590 NOMINAL		
В	0.250 NOMINAL		6.350 NOMINAL		
С	0.125 NOMINAL		3.180 NOMINAL		
D	0.155	0.165	3.940	4.190	
E	0.065 NOMINAL		1.65 NOMINAL		
F	0.195	0.215	4.950	5.460	
G	0.405	0.415	10.290	10.540	
Н	0.003	_	0.070		
	0.120	-	3.040		
J	0.096 NOMINAL		2.440 NOMINAL		
Κ	0.075	0.085	1.910	2.160	
L	0.080 NOMINAL		2.030 NOMINAL		
М	0.125 NOMINAL		3.180 NOMINAL		

Specifications subject to change without prior notification.

2

ADVANCED: Data Sheets contain information regarding a product M/A-COM Technology Solutions is considering for development. Performance is based on target specifications, simulated results, and/or prototype measurements. Commitment to develop is not guaranteed. PRELIMINARY: Data Sheets contain information regarding a product M/A-COM Technology Solutions has under development. Performance is based on engineering tests. Specifications are typical. Mechanical outline has been fixed. Engineering samples and/or test data may be available. Commitment to produce in volume is not guaranteed.

- North America Tel: 800.366.2266 / Fax: 978.366.2266
- Europe Tel: 44.1908.574.200 / Fax: 44.1908.574.300
- Asia/Pacific Tel: 81.44.844.8296 / Fax: 81.44.844.8298 Visit www.macomtech.com for additional data sheets and product information.

M/A-COM Technology Solutions Inc. and its affiliates reserve the right to make changes to the product(s) or information contained herein without notice.