# MAAM-009633



# Broadband CATV Amplifier 50 - 1000 MHz

Rev. V1

### **Features**

• 75 Ω Input / Output Match

CTB: -75 dBc

Noise Figure: 1.9 dB

Gain: 17 dB

Lead Free SOT-89 Package

Halogen-Free "Green" Mold Compound

• RoHS\* Compliant and 260°C Reflow Compatible

### **Description**

The MAAM-009633 CATV amplifier is a GaAs MMIC which exhibits low distortion in a lead free miniature surface mount plastic package. This device employs a monolithic single stage design featuring a convenient 75  $\Omega$  input/output impedance that minimizes the number of external components required.

The MAAM-009633 provides low noise and high linearity. It is ideally suited for set top boxes, home gateways, FTTX, Drop Amplifiers, and other broadband internet based applications.

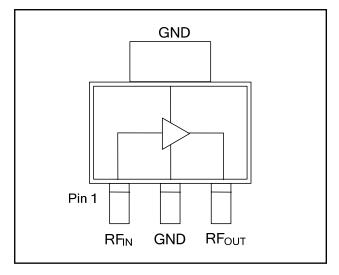
The MAAM-009633 is fabricated using M/A-COM Technology's pHEMT process to realize low noise and low distortion. The process features full passivation for robust performance and reliability.

# Ordering Information 1,2

Part Number	Package	
MAAM-009633-TR1000	1000 piece reel	
MAAM-009633-TR3000	3000 piece reel	
MAAM-009633-001SMB	Sample Test Board	

- 1. Reference Application Note M513 for reel size information.
- 2. All sample boards include 5 loose parts.

### **Functional Schematic**



### **Pin Configuration**

Pin No.	Pin Name	Description	
1	RF <sub>IN</sub>	RF Input	
2	GND	Ground	
3	RF <sub>OUT</sub>	RF Output / Drain Supply	

# **Absolute Maximum Ratings** <sup>3,4,5</sup>

Parameter	Absolute Maximum	
RF Input Power	6 dBm	
Voltage	10.0 volts	
Operating Temperature	-40°C to +85°C	
Junction Temperature <sup>6</sup>	+160°C	
Storage Temperature	-65°C to +150°C	

- 3. Exceeding any one or combination of these limits may cause permanent damage to this device.
- M/A-COM Technology does not recommend sustained operation near these survivability limits.
- 5. These operating conditions will ensure MTTF >  $1 \times 10^6$  hours.
- Junction Temperature (T<sub>J</sub>) = T<sub>C</sub> + Θjc \* (V \* I)
   Typical thermal resistance (Θjc) = 81° C/W.

a) For  $T_C = 25^{\circ}C$ ,

T<sub>J</sub> = 103°C @ 8 V, 120 mA

b) For  $T_C = 85^{\circ}C$ ,

T<sub>J</sub> = 156 °C @ 8 V, 110 mA

North America Tel: 800.366.2266
 India Tel: +91.80.43537383
 China Tel: +86.21.2407.1588
 Visit www.macomtech.com for additional data sheets and product information.

<sup>\*</sup> Restrictions on Hazardous Substances, European Union Directive 2002/95/EC.



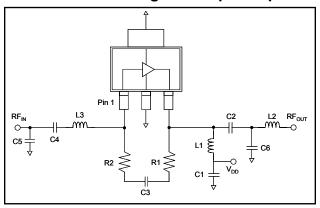
# **Broadband CATV Amplifier** 50 - 1000 MHz

Rev. V1

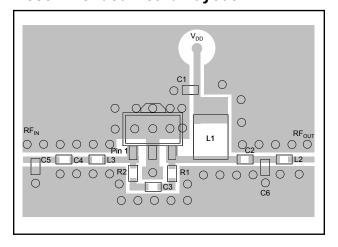
# Electrical Specifications: $T_A = 25$ °C, Freq: 50 - 1000 MHz, $V_{DD} = 8$ Volts, $Z_0 = 75 \Omega$

Parameter	Test Conditions	Units	Min.	Тур.	Max.
Gain		dB	15.8	17	17.8
Gain Flatness		dB	_	0.5	1
Noise Figure		dB	_	1.9	3.5
Input Return Loss		dB	_	20	_
Output Return Loss		dB	_	20	_
Output IP2	6 MHz Spacing, -10 dBm output per tone	dBm	_	56	_
Output IP3	6 MHz Spacing, -10 dBm output per tone	dBm	_	37	_
Composite Triple Beat, CTB	132 channels, +30 dBmV / channel at the output.	dBc	_	-75	_
Composite Second Order, CSO	132 channels, +30 dBmV / channel at the output.	dBc	_	-60	_
P1dB		dBm	_	23	_
I <sub>DD</sub>	8 Volts	mA	_	120	140

## **Schematic Including Off-Chip Components**



# **Recommended Board Layout**



### **Off-Chip Component Values**

Component	Value	Package
C1,C3,C4	0.01 μF	0402
C2	470 pF	0402
C5, C6	0.5 pF	0402
L1 <sup>7</sup>	1 μH	1210
L2	7.5 nH	0402
L3	8.2 nH	0402
R1	560 Ω	0402
R2	91 Ω	0402

7. L1 supplied from EPCOS, part number B82422A1102K100

ADVANCED: Data Sheets contain information regarding a product M/A-COM Technology Solutions is considering for development. Performance is based on target specifications, simulated results, and/or prototype measurements. Commitment to develop is not guaranteed. PRELIMINARY: Data Sheets contain information regarding a product MIA-COM Technology Solutions has under development. Performance is based on engineering tests. Specifications are typical. Mechanical outline has been fixed. Engineering samples and/or test data may be available. Commitment to produce in volume is not guaranteed.

North America Tel: 800.366.2266 • Europe Tel: +353.21.244.6400

<sup>•</sup> India Tel: +91.80.43537383 • China Tel: +86.21.2407.1588

Visit www.macomtech.com for additional data sheets and product information.

# MAAM-009633

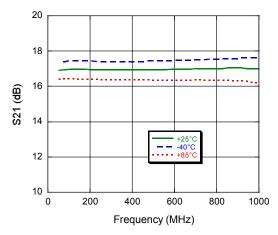


Broadband CATV Amplifier 50 - 1000 MHz

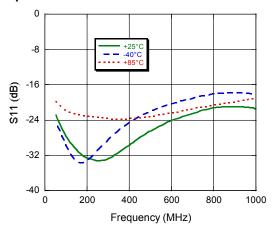
Rev. V1

## **Typical Performance Curves over temperature**

### Gain to 1000 MHz

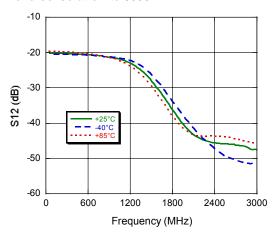


#### Input Return Loss

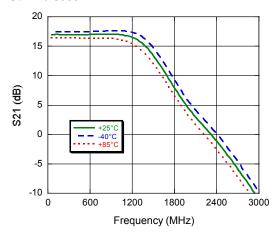


#### Reverse Isolation to 3000 MHz

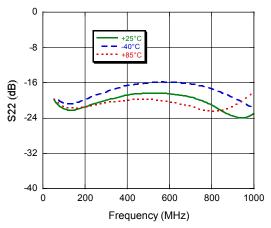
3



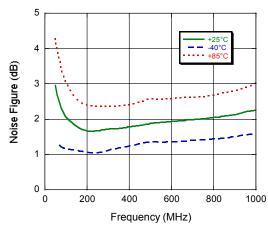
#### Gain to 3000 MHz



### **Output Return Loss**



### Noise Figure



- ADVANCED: Data Sheets contain information regarding a product M/A-COM Technology Solutions is considering for development. Performance is based on target specifications, simulated results, and/or prototype measurements. Commitment to develop is not guaranteed.

  PRELIMINARY: Data Sheets contain information regarding a product M/A-COM Technology
  Solutions have used as businessed. Performance in based as projection tools. Security and the programment of the performance in the performance of the performanc
- PRELIMINARY: Data Sheets contain information regarding a product M/A-COM Technology Solutions has under development. Performance is based on engineering tests. Specifications are typical. Mechanical outline has been fixed. Engineering samples and/or test data may be available. Commitment to produce in volume is not guaranteed.
- North America Tel: 800.366.2266 Europe Tel: +353.21.244.6400 India Tel: +91.80.43537383 China Tel: +86.21.2407.1588
- Visit www.macomtech.com for additional data sheets and product information.

M/A-COM Technology Solutions Inc. and its affiliates reserve the right to make changes to the product(s) or information contained herein without notice.

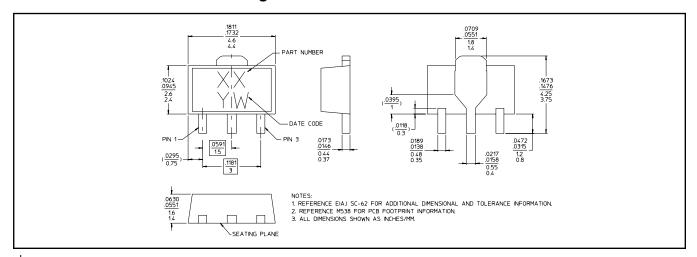
# MAAM-009633



Broadband CATV Amplifier 50 - 1000 MHz

Rev. V1

# Lead-Free SOT-89 Plastic Package<sup>†</sup>



<sup>&</sup>lt;sup>T</sup> Reference Application Note M538 for lead-free solder reflow recommendations. Meets JEDEC moisture sensitivity level 1 requirements. Plating is 100% matte tin over copper.

### **Handling Procedures**

Please observe the following precautions to avoid damage:

# **Static Sensitivity**

Gallium Arsenide Integrated Circuits are sensitive to electrostatic discharge (ESD) and can be damaged by static electricity. Proper ESD control techniques should be used when handling these devices. An external protection circuit using an anti-parallel diode pair can be used to protect the IC.

Please reference application note AN3028 on http://www.macomtech.com for further detail.

Visit www.macomtech.com for additional data sheets and product information.