# Broadband CATV Amplifier 50 - 1100 MHz



Rev. V1

#### Features

- 75 Ω Input / Output Match
- Low Noise Figure: 2.2 dB
- High Gain: 22 dB
- High Linearity: -74 dBc CTB, -62 dBc CSO
- High ESD Threshold: HBM Class 1B
- Lead Free SOT-89 Package
- Halogen-Free "Green" Mold Compound
- RoHS\* Compliant and 260°C Reflow Compatible

#### Description

The MAAM-010373 CATV amplifier is a GaAs MMIC that exhibits low distortion and high gain in a lead-free surface mount package.

The MAAM-010373 employs a monolithic single stage design featuring a convenient 75  $\Omega$  input/ output impedance that minimizes the number of external components required.

The MAAM-010373 is fabricated using a pHEMT process to realize low noise and low distortion. The process features full passivation for robust performance and reliability.

## Ordering Information <sup>1,2</sup>

Part Number	Package	
MAAM-010373-000000	Bulk Packaging	
MAAM-010373-TR3000	3000 piece reel	
MAAM-010373-001SMB	Sample Test Board	

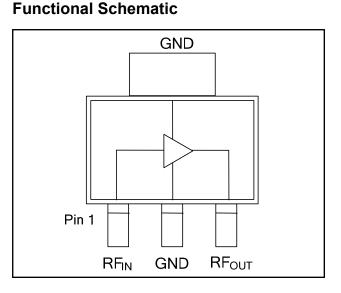
1. Reference Application Note M513 for reel size information.

2. All sample boards include 5 loose parts.

\* Restrictions on Hazardous Substances, European Union Directive 2002/95/EC.

ADVANCED: Data Sheets contain information regarding a product M/A-COM Technology Solutions is considering for development. Performance is based on target specifications, simulated results, and/or prototype measurements. Commitment to develop is not guaranteed. **PREI IMINARY**: Data Sheets contain information regarding a product M/A-COM Technology.

PRELIMINARY: Data Sheets contain information regarding a product M/A-COM Technology Solutions has under development. Performance is based on engineering tests. Specifications are typical. Mechanical outline has been fixed. Engineering samples and/or test data may be available. Commitment to produce in volume is not quaranteed.



### **Pin Configuration**

Pin No.	Pin Name	Description	
1	RF <sub>IN</sub>	RF Input	
2	GND	Ground	
3	RFOUT	RF Output / Drain Supply	

### Absolute Maximum Ratings <sup>3,4,5</sup>

Parameter	Absolute Maximum	
RF Input Power	6 dBm	
Voltage	10 volts	
Operating Temperature	-40°C to +85°C	
Junction Temperature <sup>6</sup>	+150°C	
Storage Temperature	-65°C to +150°C	

- 3. Exceeding any one or combination of these limits may cause permanent damage to this device.
- M/A-COM Technology Solutions does not recommend sustained operation near these survivability limits.
- 5. Operating at nominal conditions with  $T_J \le +150^{\circ}C$  will ensure MTTF > 1 x  $10^6$  hours.
- Junction Temperature (T<sub>J</sub>) = T<sub>C</sub> + Θjc \* ((V \* I) (P<sub>OUT</sub> P<sub>IN</sub>)) Typical thermal resistance (Θjc) = 32 °C/W.

a) For T<sub>C</sub> = 25 °C,

T<sub>J</sub> = 63 °C @ 8 V, 148 mA

- b) For  $T_C = 85 \degree C$ ,
- T<sub>J</sub> = 123 °C @ 8 V, 148 mA
- • North America Tel: 800.366.2266
   • Europe Tel: +353.21.244.6400

   • India Tel: +91.80.43537383
   • China Tel: +86.21.2407.1588
- Visit www.macomtech.com for additional data sheets and product information.



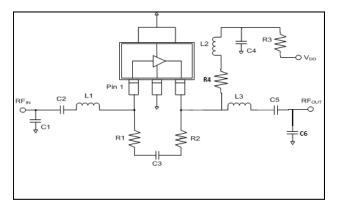
## Broadband CATV Amplifier 50 - 1100 MHz

Rev. V1

## Electrical Specifications: $T_A = 25^{\circ}C$ , Freq: 50 - 1000 MHz, $V_{DD} = 8$ Volts, $Z_0 = 75 \Omega$

Parameter	Test Conditions	Units	Min.	Тур.	Max.
Gain		dB	20	22	24
Gain Flatness		dB		+/- 0.5	1
Noise Figure	_	dB	_	2.2	3
Input Return Loss		dB	_	18	
Output Return Loss		dB		20	
Reverse Isolation		dB	_	25	_
Output IP3	6 MHz Spacing, -10 dBm output per tone	dBm	_	40	
Output IP2	6 MHz Spacing, -10 dBm output per tone	dBm		50	
Composite Triple Beat, CTB	80 ch. NTSC flat, +33 dBmV / ch. at the output	dBc		-74	
Composite Second Order, CSO	80 ch. NTSC flat +33 dBmV / ch. at the output	dBc		-62	
P1dB	403.25 MHz	dBm	_	25	_
I <sub>DD</sub>	8 Volts	mA	—	148	165

### **Schematic Including Off-Chip Components**



## **Off-Chip Component Values**

Component	Value	Package
C1	1.5 pF	0402
C2, C3, C4	0.01 µF	0402
C5	270 pF	0402
C6	0.5 pF	0402
L1	10 nH	0402
L2 <sup>7</sup>	1 µH	1210
L3	8.2 nH	0402
R1	360 Ω	0402
R2	715 Ω	0402
R3	0 Ω	0805
R4	2Ω	0805

7. L2 is EPCOS part number B82422A1102K100.

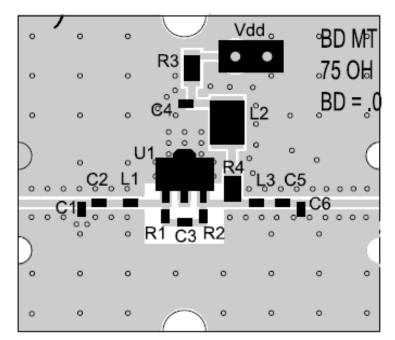
ADVANCED: Data Sheets contain information regarding a product M/A-COM Technology Solutions is considering for development. Performance is based on target specifications, simulated results, and/or prototype measurements. Commitment to develop is not guaranteed.

2

PRELIMINARY: Data Sheets contain information regarding a product M/A-COM Technology Solutions has under development. Performance is based on engineering tests. Specifications are typical. Mechanical outline has been fixed. Engineering samples and/or test data may be available. Commitment to produce in volume is not guaranteed. North America Tel: 800.366.2266
 Europe Tel: +353.21.244.6400
 India Tel: +91.80.43537383
 Visit www.macomtech.com for additional data sheets and product information.

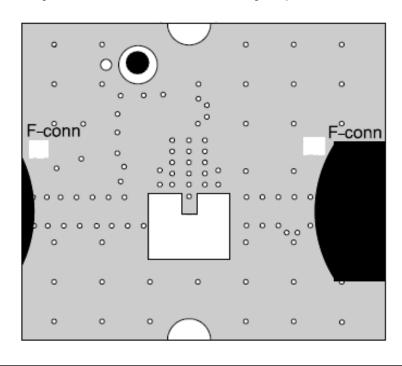


Broadband CATV Amplifier 50 - 1100 MHz



## Recommended PCB Layout—Component Side Metal Layer (Viewed from Top)

#### Recommended PCB Layout—Bottom Side Metal Layer (Viewed from Bottom)



ADVANCED: Data Sheets contain information regarding a product M/A-COM Technology Solutions is considering for development. Performance is based on target specifications, simulated results, and/or prototype measurements. Commitment to develop is not guaranteed.

**PRELIMINARY**: Data Sheets contain information regarding a product M/A-COM Technology Solutions has under development. Performance is based on engineering tests. Specifications are typical. Mechanical outline has been fixed. Engineering samples and/or test data may be available. Commitment to produce in volume is not guaranteed. North America Tel: 800.366.2266
 Europe Tel: +353.21.244.6400
 India Tel: +91.80.43537383
 Visit www.macomtech.com for additional data sheets and product information.

<sup>3</sup> 

# Broadband CATV Amplifier 50 - 1100 MHz

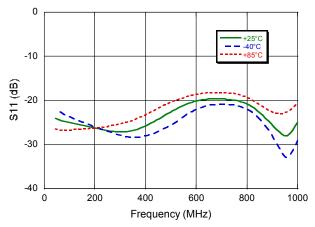


Rev. V1

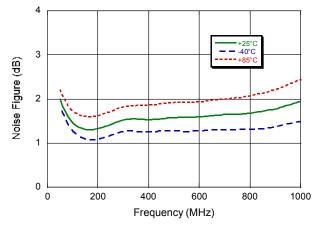
## **Typical Performance Curves:**

#### Gain to 1000 MHz 25 -25°C -40°C 24 S21 (dB) 23 22 21 20 200 400 600 800 1000 0 Frequency (MHz)

#### Input Return Loss



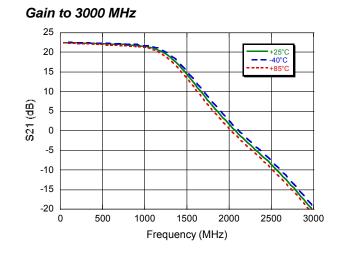
#### Noise Figure



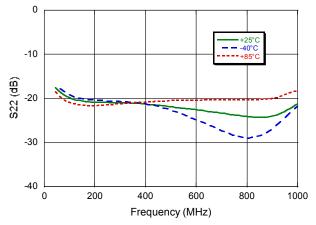


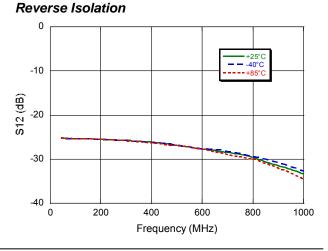
ADVANCED: Data Sheets contain information regarding a product M/A-COM Technology Solutions is considering for development. Performance is based on target specifications, simulated results, and/or prototype measurements. Commitment to develop is not guaranteed. PERI\_IMINARY: Data Sheets contain information regarding a product M/A\_COM Technology.

PRELIMINARY: Data Sheets contain information regarding a product M/A-COM Technology Solutions has under development. Performance is based on engineering tests. Specifications are typical. Mechanical outline has been fixed. Engineering samples and/or test data may be available. Commitment to produce in volume is not guaranteed.



#### **Output Return Loss**





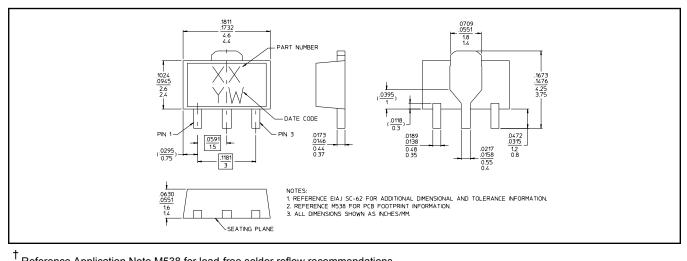
North America Tel: 800.366.2266
 Europe Tel: +353.21.244.6400
 India Tel: +91.80.43537383
 Visit www.macomtech.com for additional data sheets and product information.



Broadband CATV Amplifier 50 - 1100 MHz

Rev. V1

## Lead-Free SOT-89 Plastic Package<sup>†</sup>



 Reference Application Note M538 for lead-free solder reflow recommendations. Meets JEDEC moisture sensitivity level 1 requirements. Plating is 100% matte tin over copper.

#### **Handling Procedures**

Please observe the following precautions to avoid damage:

#### **Static Sensitivity**

Gallium Arsenide Integrated Circuits are sensitive to electrostatic discharge (ESD) and can be damaged by static electricity. Proper ESD control techniques should be used when handling these devices.

5

ADVANCED: Data Sheets contain information regarding a product M/A-COM Technology Solutions is considering for development. Performance is based on target specifications, simulated results, and/or prototype measurements. Commitment to develop is not guaranteed. PRELIMINARY: Data Sheets contain information regarding a product M/A-COM Technology Solutions has under development. Performance is based on engineering tests. Specifications are typical. Mechanical outline has been fixed. Engineering samples and/or test data may be available. Commitment to produce in volume is not guaranteed. North America Tel: 800.366.2266
 Europe Tel: +353.21.244.6400
 India Tel: +91.80.43537383
 Visit www.macomtech.com for additional data sheets and product information.