


Transformer, 1:2 5 MHz - 1200MHz

Rev. V2

Features

- ♦ 1:2 impedance ratio
- ◆ Surface mount
- Available on tape and reel
- ♦ 260°C reflow compatible
- ◆ RoHS Compliant and Pb free
- ◆ Excellent temperature stability
- Can be used on 50Ω and 75Ω systems



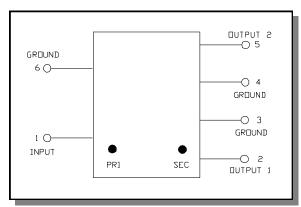
Electrical Specifications: $Z_0 = 75\Omega$, $T_A = 25$ °C, $P_{in} = 0$ dBm

Parameter	Conditions	Units	Min	Тур	Max
Frequency Range		MHz	5		1200
Impedance		Ω		75	
Impedance Ratio				1:2	
Insertion Loss1 Pin1 to Pin2	5 - 50 MHz 50 - 1000 MHz 1000 - 1200 MHz	dB dB dB	- - -	0.40 1.80 1.35	0.60 1.80 2.10
Insertion Loss2 Pin1 to Pin5	5 - 50 MHz 50 - 1000 MHz 1000 - 1200 MHz	dB dB dB	- - -	0.55 1.00 1.85	0.90 2.20 2.60
Amplitude Unbalance	5 - 50 MHz 50 - 1000 MHz 1000 - 1200 MHz	dB dB dB	- - -	0.15 0.20 0.50	± 0.60 ± 1.40 ± 1.70
Phase Balance	5 - 50 MHz 50 - 1200 MHz	dB dB	-	0.50 3.00	±3.0 ±8.0
Input Return Loss	5 - 50 MHz 50 - 1000 MHz 1000 - 1200 MHz	dB dB dB	21 11 9	26 26 13	- - -

Pin Configuration

Pin No.	Function	
1	Input (PRI dot)	
2	Output 1 (SEC dot)	
3,4,6	Ground	
5	Output 2 (SEC)	

Schematic



ADVANCED: Data Sheets contain information regarding a product M/A-COM Technology Solutions is considering for development. Performance is based on target specifications, simulated results, and/or prototype measurements. Commitment to develop is not guaranteed.

PRELIMINARY: Data Sheets contain information regarding a product M/A-COM Technology Solutions has under development. Performance is based on engineering tests. Specifications are typical. Mechanical outline has been fixed. Engineering samples and/or test data may be available. Commitment to produce in volume is not guaranteed.

• North America Tel: 800.366.2266 • Europe Tel: +353.21.244.6400

• India Tel: +91.80.43537383 • China Tel: +86.21.2407.1588

Visit www.macomtech.com for additional data sheets and product information.

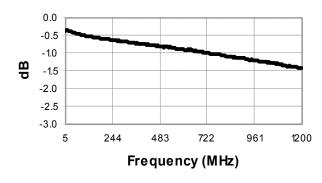
M/A-COM Technology Solutions Inc. and its affiliates reserve the right to make changes to the product(s) or information contained herein without notice.



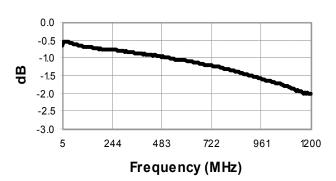
Transformer, 1:2 5 MHz - 1200MHz

Rev. V2

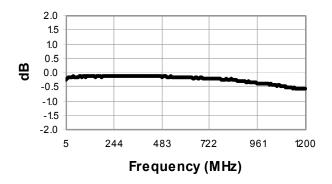
Insertion Loss: Pin1—Pin2



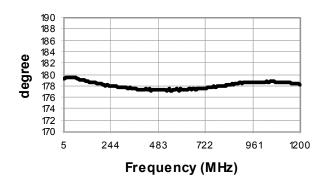
Insertion Loss: Pin1—Pin5



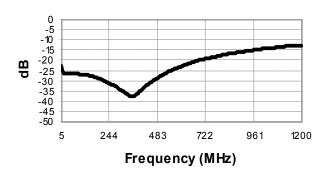
Amplitude Balance



Phase Balance



Return Loss: Input



- North America Tel: 800.366.2266 Europe Tel: +353.21.244.6400 • China Tel: +86.21.2407.1588

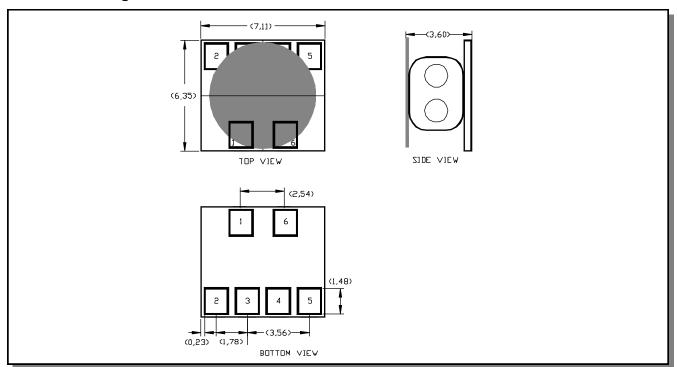
• India Tel: +91.80.43537383 Visit www.macomtech.com for additional data sheets and product information.



Transformer, 1:2 5 MHz - 1200MHz

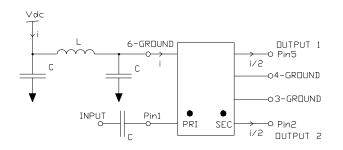
Rev. V2

Outline Drawing



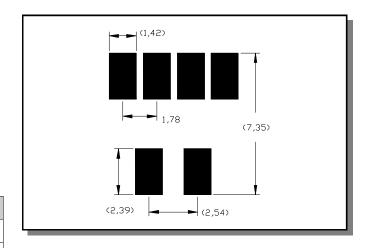
- 1. Dimensions in mm.
- Tolerance: ±0.2mm unless otherwise noted.
- 3. Model number and lot code are printed on the reel.
- 4. Finish: ENIG

Recommended DC bias circuit



Cap/Ind	5-50MHz	50-1200MHz
С	100nF	10nF
L	10μH	1µH

Recommended Footprint



3

ADVANCED: Data Sheets contain information regarding a product M/A-COM Technology Solutions is considering for development. Performance is based on target specifications, simulated results, and/or prototype measurements. Commitment to develop is not guaranteed.

PRELIMINARY: Data Sheets contain information regarding a product M/A-COM Technology Solutions has under development. Performance is based on engineering tests. Specifications are typical. Mechanical outline has been fixed. Engineering samples and/or test data may be available. Commitment to produce in volume is not guaranteed.

- North America Tel: 800.366.2266 Europe Tel: +353.21.244.6400
- India Tel: +91.80.43537383
 China Tel: +86.21.2407.1588
 Visit www.macomtech.com for additional data sheets and product information.

M/A-COM Technology Solutions Inc. and its affiliates reserve the right to make changes to the product(s) or information contained herein without notice.



Transformer, 1:2 5 MHz - 1200MHz

Rev. V2

Tape & Reel Information

Parameter	Units	Value
Qty per reel	-	900
Reel size	mm	330
Tape width	mm	16.0
Pitch	mm	12.0
A ₀	mm	6.7
B ₀	mm	7.5
K ₀	mm	3.9
Orientation	-	F42

Ordering Information

Part Number	Description	
MABA -010238-CT4A80	Tape & Reel	
MABA -010238-CT4ATB	Customer Evaluation Board	

Recommended Maximum Ratings

Parameter	Units	Min	Max
Input Power	mW		250
DC Current	mA		200
Operating Temperature Range	°C	-40	+85
Storage Temperature Range	°C	-55	+125

Temperature data available on request

India Tel: +91.80.43537383
 China Tel: +86.21.2407.1588
 Visit www.macomtech.com for additional data sheets and product information.