Transformer, 1:1 3 MHz - 200 MHz

Features

- ♦ 1:1 impedance ratio
- Surface mount
- Available on tape and reel
- ♦ 260°C reflow compatible
- RoHS Compliant and Pb free
- Excellent temperature stability
- Can be used on 50Ω and 75Ω systems
- Suitable for all CATV, Broadband and FTTx applications.



Technology Solut

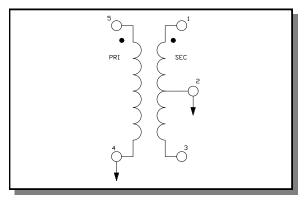
Electrical Specifications: $Z_0 = 75\Omega$, $T_A = 25^{\circ}C$, $P_{in} = 0dBm$

Parameter	Conditions	Units	Min	Тур	Max
Frequency Range		MHz	3		200
Impedance		Ω		75	
Impedance Ratio				1:1	
Insertion Loss Pin 5 - Pin1	3 - 85 MHz 85 - 150 MHz 150 - 200 MHz	dB dB dB	- - -	0.4 0.6 0.7	0.6 0.8 1.0
Insertion Loss Pin 5 - Pin3	3 - 85 MHz 85 - 200 MHz	dB dB		0.4 0.6	0.6 0.8
Amplitude Balance	3 - 200 MHz	dB	-	0.1	±0.35
Phase Balance	3 - 85 MHz 85 - 200 MHz	degree degree		0.6 1.2	±2.0 ±4.0
Input Return Loss	3 - 85 MHz 85 - 150 MHz 150 - 200 MHz	dB dB dB	20 16 14	24 20 18	

Pin Configuration

Pin No.	Function	
1	Secondary Dot	
2	Secondary centre tap	
3	Secondary	
4	Primary	
5	Primary Dot	

Schematic



1

ADVANCED: Data Sheets contain information regarding a product M/A-COM Technology Solutions is considering for development. Performance is based on target specifications, simulated results, and/or prototype measurements. Commitment to develop is not guaranteed. PRELIMINARY: Data Sheets contain information regarding a product M/A-COM Technology

PRELIMINARY: Data Sheets contain information regarding a product M/A-COM Technology Solutions has under development. Performance is based on engineering tests. Specifications are typical. Mechanical outline has been fixed. Engineering samples and/or test data may be available. Commitment to produce in volume is not guaranteed.

www _

North America Tel: 800.366.2266
Europe Tel: +353.21.244.6400
India Tel: +91.80.43537383
Visit www.macomtech.com for additional data sheets and product information.

M/A-COM Technology Solutions Inc. and its affiliates reserve the right to make changes to the product(s) or information contained herein without notice.

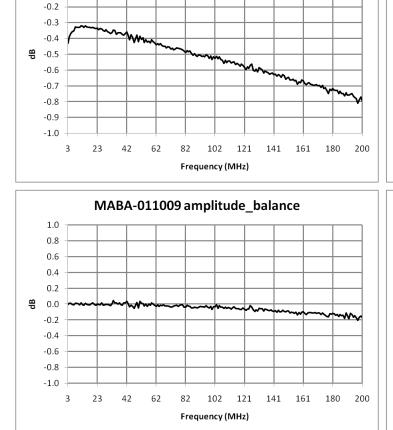


Transformer, 1:1 3 MHz - 200 MHz

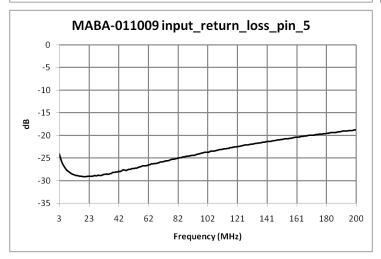
0.0

-0.1

Electrical Specifications: $Z_0 = 75\Omega$, $T_A = 25^{\circ}C$, $P_{in} = 0dBm$



MABA-011009 insertion_loss1_pin5_1



Electrical Specifications: $Z_0 = 75\Omega$, $T_A = 25^{\circ}C$, $P_{in} = 0dBm$

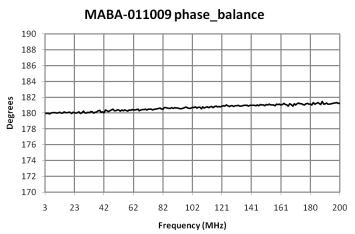
2

ADVANCED: Data Sheets contain information regarding a product M/A-COM Technology Solutions is considering for development. Performance is based on target specifications, simulated results, and/or prototype measurements. Commitment to develop is not guaranteed. **PRELIMINARY:** Data Sheets contain information regarding a product M/A-COM Technology Solutions has under development. Performance is based on engineering tests. Specifications are

Solutions has under development. Performance is based on engineering tests. Specifications are typical. Mechanical outline has been fixed. Engineering samples and/or test data may be available. Commitment to produce in volume is not guaranteed.

WWW

MABA-011009 insertion_loss2_pin5_3 0.0 -0.1 -0.2 -0.3 -0.4 B -0.5 -0.6 1 -0.7 -0.8 -0.9 -1.0 3 23 42 62 82 102 121 141 161 180 200 Frequency (MHz)



North America Tel: 800.366.2266
Europe Tel: +353.21.244.6400
India Tel: +91.80.43537383
Visit www.macomtech.com for additional data sheets and product information.

M/A-COM Technology Solutions Inc. and its affiliates reserve the right to make changes to the product(s) or information contained herein without notice.

Rev. V2

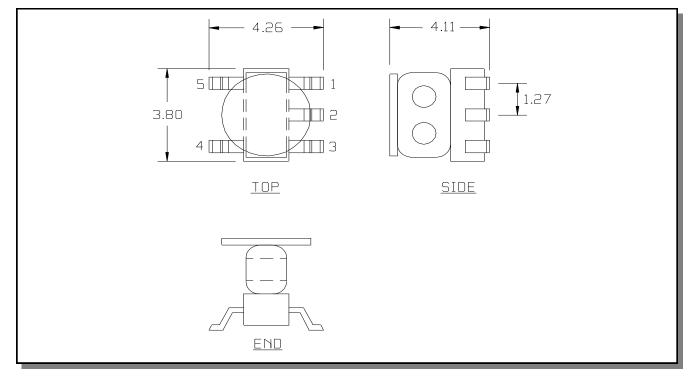


Transformer, 1:1 3 MHz - 200 MHz



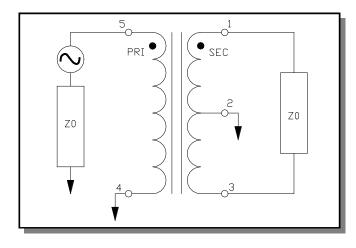


Outline Drawing

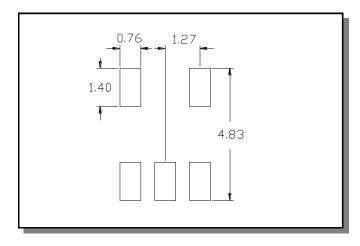


- 1. Dimensions in mm.
- 2. Tolerance: ±0.2mm unless otherwise noted.
- 3. Model number and lot code printed on reel.
- 4. Plating finish: CuSn6

Application Circuit



Recommended Footprint



3

ADVANCED: Data Sheets contain information regarding a product M/A-COM Technology Solutions is considering for development. Performance is based on target specifications, simulated results, and/or prototype measurements. Commitment to develop is not guaranteed. **North America** Tel: +91.80.43537383 **Europe** Tel: +353.21.244.6400 **India** Tel: +91.80.43537383 **China** Tel: +86.21.2407.1588 Visit www.macomtech.com for additional data sheets and product information.

and/or prototype measurements. Commitment to develop is not guaranteed. **PRELIMINARY:** Data Sheets contain information regarding a product M/A-COM Technology Solutions has under development. Performance is based on engineering tests. Specifications are typical. Mechanical outline has been fixed. Engineering samples and/or test data may be available. Commitment to produce in volume is not guaranteed.

WWW

M/A-COM Technology Solutions Inc. and its affiliates reserve the right to make changes to the product(s) or information contained herein without notice.

Transformer, 1:1 3 MHz - 200 MHz



Rev. V2

Tape & Reel Information

Parameter	Units	Value		
Qty per reel	-	2000		
Reel size	mm	330		
Tape width (W)	mm	12.00		
Pitch (P ₁)	mm	8.00		
A ₀	mm	4.50		
B ₀	mm	4.00		
K ₀	mm	4.40		
Orientation	-	F26		
Reference Application note ANI-019 for orientation				

Ordering Information

Part Number	Description		
MABA-011009	Tape & Reel		
MABA-011009-TB	Customer Evaluation Board		

Recommended Maximum Ratings

Parameter	Units	Min	Max
Input Power	mW		250
DC Current	mA		200
Operating Temperature Range	°C	-40	+85

Temperature data available on request

ADVANCED: Data Sheets contain information regarding a product M/A-COM Technology Solutions is considering for development. Performance is based on target specifications, simulated results, and/or prototype measurements. Commitment to develop is not guaranteed. **PRELIMINARY:** Data Sheets contain information regarding a product M/A-COM Technology Solutions has under development. Performance is based on engineering tests. Specifications are typical. Mechanical outline has been fixed. Engineering samples and/or test data may be available. Commitment to produce in volume is not guaranteed.

WWW .

4

North America Tel: 800.366.2266
Europe Tel: +353.21.244.6400
India Tel: +91.80.43537383
Visit www.macomtech.com for additional data sheets and product information.

M/A-COM Technology Solutions Inc. and its affiliates reserve the right to make changes to the product(s) or information contained herein without notice.

 \cap