



MAFLCT0066 **V**3

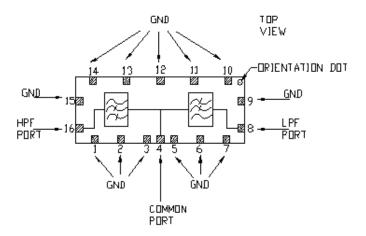
#### **Features**

- 75 Ohm
- SMT unit
- Excellent temperature stability
- **Excellent repeatability**
- Lead Free

### **Description**

M/A-COM's MAFLCT0066 is a low cost, surface mount diplex filter unit designed for CATV FTTx, Home Gateway and Distribution applications.

### **Functional Schematic**





# **Absolute Maximum Ratings <sup>1,2</sup>**

Parameter	Absolute Maximum		
RF Power	250mW		
DC Current	30mA		
Operating Temperature	-40°C to +85°C		
Storage Temperature	-40°C to +85°C		

- 1. Exceeding any one or combination of these limits may cause permanent damage to this device.
- 2. M/A-COM does not recommend sustained operation near these survivability limits.

### **Pin Configuration**

Function	Pin Number		
Common Port	4		
Low Pass Port	8		
High Pass Port	16		
Ground	1-3, 5-7, 10-15		
Not connected	-		

- India Tel: +91.80.4155721
- China Tel: +86.21.2407.1588

Visit www.macomtech.com for additional data sheets and product information.

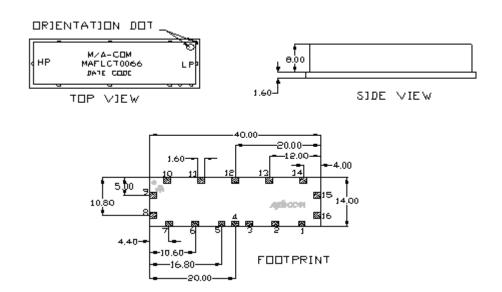
<sup>\*</sup> Restrictions on Hazardous Substances, European Union Directive 2002/95/EC.





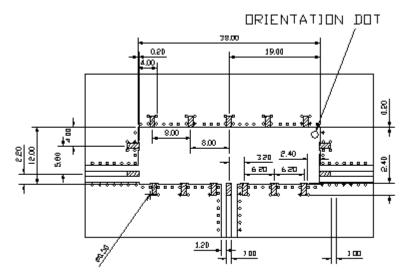
MAFLCT0066 **V**3

#### SM-160 Case Style



Dimensions in mm. Tolerance:  $.xx \pm 0.02$ ,  $.xxx \pm 0.010$ 

# **Recommended PCB Configuration**



NOTE: SUBSTRATE IS 16HM THICK FR4 WITH GND CLEARANCE UNDER UNIT ON TOP LAYER AND FULL GND PLANE ON BOTTOM LAYER

Dimensions in mm. Tolerance:  $.xx \pm 0.02$ ,  $.xxx \pm 0.010$ 

• North America Tel: 800.366.2266 • Europe Tel: +353.21.244.6400

• India Tel: +91.80.4155721

• China Tel: +86.21.2407.1588 Visit www.macomtech.com for additional data sheets and product information.





MAFLCT0066 **V**3

Electrical Specifications:  $T_A = 25$ °C,  $Z_0 = 75\Omega$ 

Parameter	Test Conditions	Units	Min	Тур	Max
Frequency Range	5 - 30MHz / 46 - 870MHz				
Insertion Loss	5 - 30MHz	dB		-0.7	-0.9
Insertion Loss	46 - 870MHz	dB		-0.75	-0.9
Isolation	5 - 30MHz	dB	-45	-47	
Isolation	31 - 45MHz	dB	-15	-20	
Isolation	46 - 870MHz	dB	-45	-46	
Input Return Loss	5 - 30MHz	dB	-17	-18	
Input Return Loss	46 - 870MHz	dB	-20	-20	

Additional Specifications	Group Delay (nSec) TYP MAX		
28.5 – 30MHz	5ns	10ns	
46 – 47.5MHz	10ns	15ns	
55.25 – 58.83MHz	5ns	10ns	
61.25 – 64.83MHz	5ns	10ns	





MAFLCT0066 **V**3

## **Typical Performance Curves**

# High Pass Filter Insertion Loss Low Pass Filter Insertion Loss -10.00 -10.00 -20.00 -20.00 -30.00 -30.00 쁑 -40.00 -50.00 -50.00 -60.00 -60.00 -70.00 -70.00 -80.00 1000.00 1.00 1000.00 Frequency (MHz) Frequency (MHz) Input Return Loss Isolation 5.00 0.00 -10.00 -10.00 -30.00 -20.00 -60.00

**ADVANCED:** Data Sheets contain information regarding a product M/A-COM Technology Solutions is considering for development. Performance is based on target specifications, simulated results, and/or prototype measurements. Commitment to develop is not guaranteed.

PRELIMINARY: Data Sheets contain information regarding a product M/A-COM Technology

Frequency (MHz)

-35.00

- North America Tel: 800.366.2266 Europe Tel: +353.21.244.6400
- India Tel: +91.80.4155721 • China Tel: +86.21.2407.1588 Visit www.macomtech.com for additional data sheets and product information.

Frequency (MHz)