MAPDCC0008

Low Cost Four-Way SMT Power Splitter/Combiner, 1700 - 2000 MHz



Rev. V3

Features

- Small Size and Low Profile •
- Industry Standard SOW-16 SMT Plastic Package
- Excellent Repeatability (Lot-to-Lot Variation)
- Typical Isolation: 18 dB
- Typical Amplitude Balance: 0.1 dB
- Low Cost
- Typical Insertion Loss: 1.0 dB
- Lead-Free SOW-16 Package
- 100% Matte Tin Plating over Copper
- Halogen-Free "Green" Mold Compound
- 260°C Reflow Compatible
- RoHS* Compliant Version of DS54-0002

Description

M/A-COM's MAPDCC0008 is an IC-based monolithic power splitter/combiner in a low cost SOW-16 plastic package. This device is ideally suited for applications where PCB real estate is at a premium and standard packaging for automated assembly and low cost are critical. Typical applications include infrastructure, portables and peripheral devices (PCMCIA cards) for wireless standards such as GSM, AMPS, CDPD, RAM and ARDIS. Available in tape and reel.

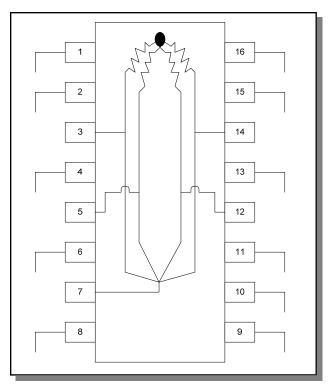
The MAPDCC0008 is fabricated using a passiveintegrated circuit process. The process features fullchip passivation for increased performance and reliability.

Ordering Information

Part Number	Package
MAPDCC0008	Bulk Packaging
MAPDCC0008TR	1000 piece reel
MAPDCC0008-TB	Sample Test Board

Note: Reference Application Note M513 for reel size information.

Functional Block Diagram



Pin Configuration

Pin No.	Function	Pin No.	Function	
1	GND	9	GND	
2	2 GND		GND	
3	RF2 (OUT)	11	GND	
4	GND	12	RF4 (OUT)	
5	RF1 (OUT)	13	GND	
6	GND	14	RF3 (OUT)	
7	RF IN	15	GND	
8	GND	16	GND	

• China Tel: +86.21.2407.1588

ained herein without notice.

* Restrictions on Hazardous Substances, European Union Directive 2002/95/EC.

1

ADVANCED: Data Sheets contain information regarding a product M/A-COM Technology Solutions • North America Tel: 800.366.2266 • Europe Tel: +353.21.244.6400 is considering for development. Performance is based on target specifications, simulated results, and/or prototype measurements. Commitment to develop is not guaranteed. • India Tel: +91.80.4155721 Visit www.macomtech.com for additional data sheets and product information. PRELIMINARY: Data Sheets contain information regarding a product M/A-COM Technology Solutions has under development. Performance is based on engineering tests. Specifications are typical. Mechanical outline has been fixed. Engineering samples a may by available. M/A-COM Technology Solutions no and its affiliates reserve the right to make Commitment to produce in volume is not g ormation co

MAPDCC0008



Low Cost Four-Way SMT Power Splitter/Combiner, 1700 - 2000 MHz

Rev. V3

Electrical Specifications: $T_A = 25^{\circ}C^1$

Parameter	Test Conditions	Frequency	Units	Min	Тур	Max
Insertion Loss (Above 6.0 dB)	_	_	dB	—	1.0	1.5
Isolation	_	1700 - 1800 MHz 1801 - 2000 MHz	dB dB	18 17	23 22	
Input VSWR	_	_	Ratio	_	1.5:1	1.7:1
Output VSWR	_	1700 - 1800 MHz 1801 - 2000 MHz	Ratio Ratio	_	_	1.3:1 1.5:1
Amplitude Balance	_	_	dB		0.1	0.7
Phase Balance	—		Deg	_	4	7

1. All specifications apply with a 50-ohm source and load impedance.

Absolute Maximum Ratings ^{2,3}

Parameter	Absolute Maximum
Input Power ⁴	1W CW
Operating Temperature	-40°C to +85°C
Storage Temperature	-65°C to +150°C

2. Exceeding any one or combination of these limits may cause permanent damage to this device.

- M/A-COM does not recommend sustained operation near these survivability limits.
- 4. With internal load dissipation of 0.125W maximum.

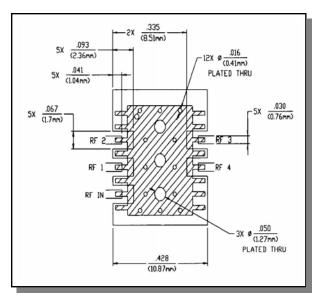
Handling Procedures

Please observe the following precautions to avoid damage:

Static Sensitivity

GMIC Circuits are sensitive to electrostatic discharge (ESD) and can be damaged by static electricity. Proper ESD control techniques should be used when handling these devices.

Recommended PCB Configuration



ADVANCED: Data Sheets contain information regarding a product M/A-COM Technology Solutions is considering for development. Performance is based on target specifications, simulated results, and/or prototype measurements. Commitment to develop is not guaranteed. PRELIMINARY: Data Sheets contain information regarding a product M/A-COM Technology

- North America Tel: 800.366.2266
 Europe Tel: +353.21.244.6400
 India Tel: +91.80.4155721
 China Tel: +86.21.2407.1588
- Visit www.macomtech.com for additional data sheets and product information.

Solutions has under development. Performance is based on engineering tests. Specifications are typical. Mechanical outline has been fixed. Engineering samples into the total and be available commitment to produce in volume is not guaranteed.

us a may be available. MA-COM Technology Soutions more and its affiliates reserve the right to make Changes to the product synonic immetion contained herein without notice.

²

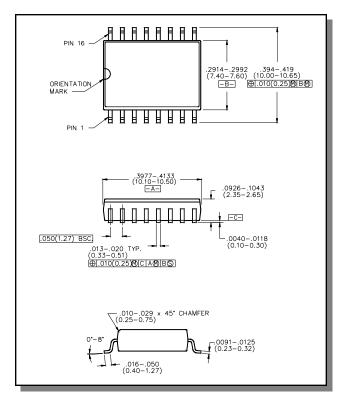
MAPDCC0008

Low Cost Four-Way SMT Power Splitter/Combiner, 1700 - 2000 MHz



Rev. V3

Lead-Free, SOW-16[†]



[†] Reference Application Note M538 for lead-free solder reflow recommendations.

ADVANCED: Data Sheets contain information regarding a product M/A-COM Technology Solutions is considering for development. Performance is based on target specifications, simulated results, and/or prototype measurements. Commitment to develop is not guaranteed. PRELIMINARY: Data Sheets contain information regarding a product M/A-COM Technology Solutions has under development. Performance is based on engineering tests. Specifications are typical. Mechanical outline has been fixed. Engineering samples commitment to produce in volume is not guaranteed.