MAPDCC0017

Low Cost Six-Way SMT Power Divider 824 - 960 MHz



Rev. V2

Features

- Small Size, Low Profile
- Superior Repeatability (Lot-to-lot Variation)
- Industry Standard SOW-16 SMT Plastic Package
- Typical Isolation: 25 dB
- Typical Insertion Loss: 0.3 dB
- Low Cost
- 1 Watt Power Handling
- Lead-Free SOW-16 Package
- 100% Matte Tin Plating over Copper
- Halogen-Free "Green" Mold Compound
- 260°C Reflow Compatible
- RoHS* Compliant Version of DS56-0001

Description

M/A-COM's MAPDCC0017 is an IC-based monolithic power divider in a low cost SOW-16 plastic package. This 6-way power divider is ideally suited for applications where PCB real estate is at a premium and part count reduction and cost are critical. Typical applications include base station switching networks and other cellular equipment, including subscriber units. Available in tape and reel.

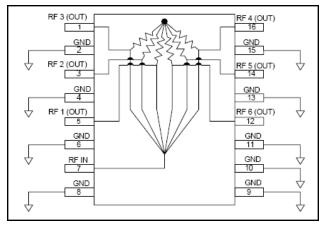
The MAPDCC0017 is fabricated using a passiveintegrated circuit process. The process features fullchip passivation for increased performance and reliability.

Ordering Information

Part Number	Package	
MAPDCC0017	Bulk Packaging	
MAPDCC0017-TR	1000 piece reel	
MAPDCC0017-TB	Sample Test Board	

Note: Reference Application Note M513 for reel size information.

Functional Diagram¹



1. Pins 2, 4, 6, 8, 9, 10, 11, 13, and 15 must be DC and RF grounded.

Pin Configuration

Pin No.	Function	Pin No.	Function
1	RF3 (OUT)	9	GND
2	GND	10	GND
3	RF2 (OUT)	11	GND
4	GND	12	RF6 (OUT)
5	RF1 (OUT)	13	GND
6	GND	14	RF5 (OUT)
7	RF IN	15	GND
8	GND	16	RF4 (OUT)

* Restrictions on Hazardous Substances, European Union Directive 2002/95/EC.

1

ADVANCED: Data Sheets contain information regarding a product M/A-COM Technology Solutions is considering for development. Performance is based on target specifications, simulated results, and/or prototype measurements. Commitment to develop is not guaranteed. PRELIMINARY: Data Sheets contain information regarding a product M/A-COM Technology Solutions has under development. Performance is based on engineering tests. Specifications are typical. Mechanical outline has been fixed. Engineering samples ind/or net to are may be available. Commitment to produce in volume is not guaranteed.

MAPDCC0017



Low Cost Six-Way SMT Power Divider 824 - 960 MHz

Rev. V2

Electrical Specifications: $T_A = 25^{\circ}C$, $Z_0 = 50\Omega$

Parameter	Units	Min	Тур	Мах
Insertion Loss Above 7.8 dB	dB	_	1.3	1.5
Isolation	dB	20	25	_
VSWR	_	_	1.4:1	1.6:1
Amplitude Balance	dB		0.2	0.5
Phase Balance	Deg.	_	6	8

Absolute Maximum Ratings ^{2,3}

Parameter	Absolute Maximum	
Input Power ⁴	1 W CW	
Operating Temperature	-40°C to +85°C	
Storage Temperature	-65°C to 150°C	

2. Exceeding any one or combination of these limits may cause permanent damage to this device.

3. M/A-COM does not recommend sustained operation near these survivability limits.

With internal load dissipation of 0.125 W maximum. 4.

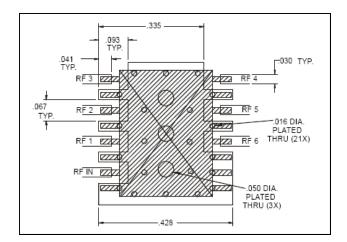
Handling Procedures

Please observe the following precautions to avoid damage:

Static Sensitivity

GMIC Circuits are sensitive to electrostatic discharge (ESD) and can be damaged by static electricity. Proper ESD control techniques should be used when handling these devices.

Recommended PCB Configuration



ADVANCED: Data Sheets contain information regarding a product M/A-COM Technology Solutions is considering for development. Performance is based on target specifications, simulated results, and/or prototype measurements. Commitment to develop is not guaranteed. PRELIMINARY: Data Sheets contain information regarding a product M/A-COM Technology Solutions has under development. Performance is based on engineering tests. Specifications are Commitment to produce in volume is not guaranteed. uata may be available.

• North America Tel: 800.366.2266 • Europe Tel: +353.21.244.6400 • India Tel: +91.80.4155721 • China Tel: +86.21.2407.1588

Visit www.macomtech.com for additional data sheets and product information.

a ined herein without notice.

MA-COM Technology Solutions no and its affiliates reserve the right to make ormation contai

cn: ng

2

MAPDCC0017

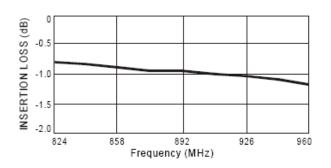


Rev. V2

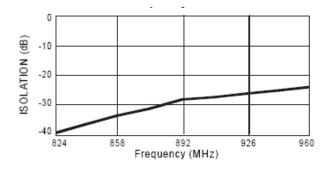
Low Cost Six-Way SMT Power Divider 824 - 960 MHz

Typical Performance Curves

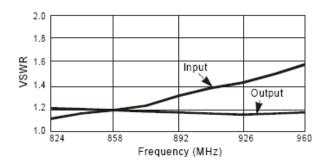
Insertion Loss vs. Frequency



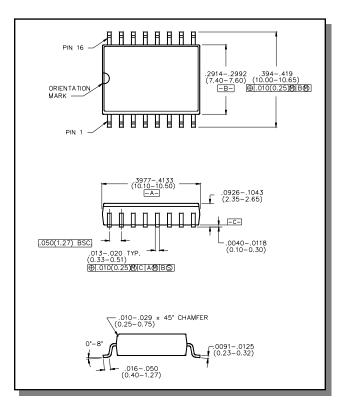
Isolation vs. Frequency



VSWR vs. Frequency



Lead-Free, SOW-16[†]



- [†] Reference Application Note M538 for lead-free solder reflow recommendations.
- ADVANCED: Data Sheets contain information regarding a product WA-COM Technology Solutions is considering for development. Performance is based on target specifications, simulated results, and/or prototype measurements. Commitment to develop is not guaranteed. PRELIMINARY: Data Sheets contain information regarding a product WA-COM Technology Solutions has under development. Performance is based on engineering tests. Specifications are typical. Mechanical outline has been fixed. Engineering samples moto met to armaly be available. Commitment to produce in volume is not guaranteed.