# MAPDCT0013

2 Way 0° Power Divider 5 to 1000 MHz




#### M/A-COM Products Released, Rev. V1

#### Features

- Surface mount
- 2 Way 0 degree.
- 260°C reflow compatible
- RoHS\* compliant
- Available on tape and reel.

#### Description

M/A Com's MAPDCT0013 is a 2 way 0 degree RF power divider in a low cost, surface mount package. Ideally suited for high volume CATV/broadband applications. Two 0603 0.5pF capacitors and one  $160\Omega$  resistor are required with this part.



### **Pin configuration**

Pin no.	Function		
1	Ground		
2	External 0.5pF Capacitor to ground		
3	Output 2		
4	Output 1		
5	External 0.5pF Capacitor to ground		
6	Input		

#### **Ordering information**

Part number	Description	
MAPDCT0013TR	Reel quantity 2000	
MAPD-007999-CT13TB	Customer Test Board	

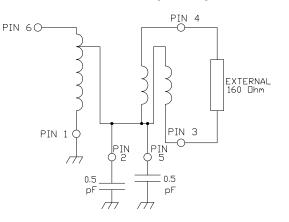
<sup>1</sup> 

ADVANCED: Data Sheets contain information regarding a product M/A-COM Technology Solutions is considering for development. Performance is based on target specifications, simulated results, and/or prototype measurements. Commitment to develop is not guaranteed.

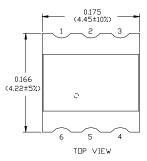
PRELIMINARY: Data Sheets contain information regarding a product M/A-COM Technology Solutions has under development. Performance is based on engineering tests. Specifications are typical. Mechanical outline has been fixed. Engineering samples and/or test data may be available. Commitment to produce in volume is not guaranteed.

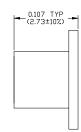
WWW .

**BD** 

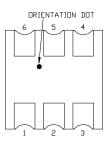


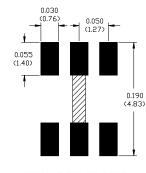
### Case style: SM-156











BOTTOM VIEW

COM/

FOOTPRINT FOR PCB DESIGN

Unless otherwise stated dimensions are in inches [mm] Tolerance: .xx  $\pm$  .02, .xxx  $\pm$  .010

 $\underline{\textbf{Note:}}$  Pin's 2 and 5 need to be connected together on the PCB as shown above.

\* Restrictions on Hazardous Substances, European Union Directive 2002/95/EC.

Note: Reference Application Note M513 for reel size information.

North America Tel: 800.366.2266
Europe Tel: +353.21.244.6400
India Tel: +91.80.4155721
 Visit www.macomtech.com for additional data sheets and product information.

M/A-COM Technology Solutions Inc. and its affiliates reserve the right to make changes to the product(s) or information contained herein without notice.

Schematic with off-chip components

## MAPDCT0013



2 Way 0° Power Divider 5 to 1000 MHz

M/A-COM Products Released, Rev. V1

### Electrical specifications: $T_A = 25^{\circ}C$ , $Z_0 = 75\Omega$

Frequency Range	Test Conditions	Units	Nominal	Max
Insertion Loss 1 Pin 6 to 4	5 – 500 MHz 500 – 870 MHz 870 – 1000 MHZ	dB dB dB	0.2 0.7 1.15	0.6 1.3 1.6
Insertion Loss 2 Pin 6 to 3	5 – 500 MHz 500 – 870 MHz 870 – 1000 MHZ	dB dB dB	0.25 0.6 1.3	0.6 1.3 2.1
Amplitude Balance	5 – 870 MHz	dB	0.2	±0.5
	870 – 1000 MHz	dB	0.15	±0.65
Phase Balance	5 – 870 MHz 870 – 1000 MHz	0	1.5 1.5	±2.4 ±4.2
Input Return Loss	5 – 400 MHz	dB	36	24
	400 – 820 MHz	dB	32	20
	820 – 1000 MHz	dB	25	15
Isolation	5 – 300 MHz	dB	33	25
	300 – 870 MHz	dB	20	16
	870 – 1000 MHz	dB	18	15
Output Return Loss 1	5 – 500 MHz	dB	28	20
	500 – 870 MHz	dB	19.3	14.5
	870 – 1000 MHz	dB	14.8	11.3
Output Return Loss 2	5 – 500 MHz	dB	27	20
	500 – 870 MHz	dB	21	14.5
	870 – 1000 MHz	dB	14.5	11.3

#### Absolute maximum ratings<sup>1 2</sup>

Parameter	Absolute maximum		
Max input power	1W		
Internal Load Dissipation	0.125W		
Operating temperature	-40°C to +85°C		
Storage temperature	-40°C to +100°C		

1. Exceeding any one or combination of these limits may cause permanent damage to this device.

- M/A-COM does not recommend sustained operation near these survivability limits.
- 2

ADVANCED: Data Sheets contain information regarding a product M/A-COM Technology Solutions is considering for development. Performance is based on target specifications, simulated results, and/or prototype measurements. Commitment to develop is not guaranteed. PRELIMINARY: Data Sheets contain information regarding a product M/A-COM Technology Solutions has under development. Performance is based on engineering tests. Specifications are typical. Mechanical outline has been fixed. Engineering samples and/or test data may be available. Commitment to produce in volume is not guaranteed. North America Tel: 800.366.2266
Europe Tel: +353.21.244.6400
India Tel: +91.80.4155721
 China Tel: +86.21.2407.1588
Visit www.macomtech.com for additional data sheets and product information.

M/A-COM Technology Solutions Inc. and its affiliates reserve the right to make changes to the product(s) or information contained herein without notice.

www.BDTIC.com/MACOM

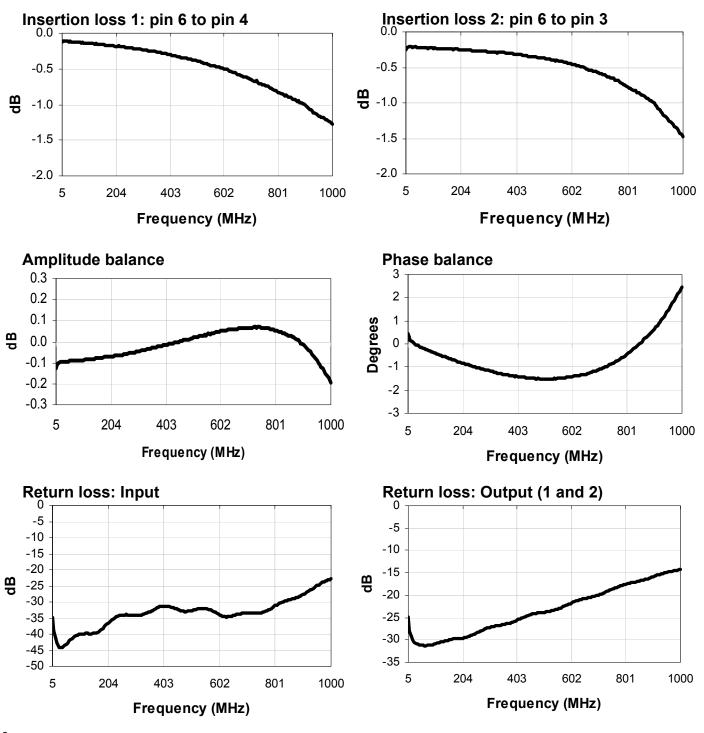
## MAPDCT0013

Technology Solutions

2 Way 0° Power Divider 5 to 1000 MHz

M/A-COM Products Released, Rev. V1

## Typical performance curves: $T_A = 25^{\circ}C$ , $Z_0 = 75\Omega$



3

ADVANCED: Data Sheets contain information regarding a product M/A-COM Technology Solutions is considering for development. Performance is based on target specifications, simulated results, and/or prototype measurements. Commitment to develop is not guaranteed. PRELIMINARY: Data Sheets contain information regarding a product M/A-COM Technology Solutions has under development. Performance is based on engineering tests. Specifications are typical. Mechanical outline has been fixed. Engineering samples and/or test data may be available. Commitment to produce in volume is not guaranteed.

www.BD

M/A-COM Technology Solutions Inc. and its affiliates reserve the right to make changes to the product(s) or information contained herein without notice.

COM/MA