#### Broadband CATV 3 way 0 Degree Power Divider



Rev. V2

#### Features

- SMT unit
- 3 Way 0 Degree Power Divider
- Excellent Temperature Stability
- Tape and Reel

#### Description

M/A-COM Technology Solutions MAPDCT0017 is a 3 Way 0° Power Divider in a low cost, surface mount package. Ideally suited for high volume CATV & VSAT applications. No external components are required with this product

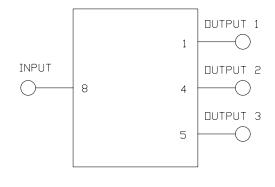
# HORALTE AR

## **Pin Configuration**

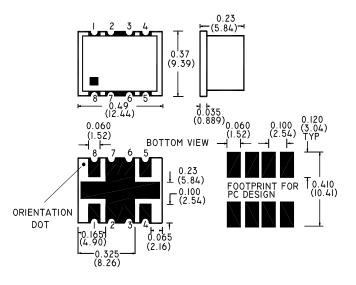
1

Function	Pin Number
Input	8
Output 1	1
Output 2	4
Output 3	5
Ground	2, 3, 6, 7

## Schematic



**Component Dimensions:** 



Dimensions in inches [mm] Tolerance: .xx  $\pm$  .02, .xxx  $\pm$  .010

\* Restrictions on Hazardous Substances, European Union Directive 2002/95/EC.

ADVANCED: Data Sheets contain information regarding a product M/A-COM Technology Solutions is considering for development. Performance is based on target specifications, simulated results, and/or prototype measurements. Commitment to develop is not guaranteed. PRELIMINARY: Data Sheets contain information regarding a product M/A-COM Technology Solutions has under development. Performance is based on engineering tests. Specifications are typical. Mechanical outline has been fixed, Engineering samples into the tata may be available. Commitment to produce in volume is not guaranteed.



## Broadband CATV 3 way 0 Degree Power Divider

Rev. V2

## Electrical Specifications: $T_A = 25^{\circ}C$ , $Z_0 = 75\Omega$

Parameter	Test Conditions	Units	Min.	Тур.	Max.
Frequency Range: 46-1200 MHz	MHz				
Insertion Loss 1 (pin 8 to 1) *	46 - 870	dB	-	1.23	1.50
Ref value –4.77dB	870 – 1002	dB	-	1.50	1.80
	1002 - 1200	dB	-	2.23	3.20
Insertion Loss 2 (pin 8 to 4) *	46 - 870	dB	-	1.00	1.30
Ref value –4.77dB	870 – 1002	dB	-	1.20	1.50
	1002 - 1200	dB	-	2.00	2.80
Insertion Loss 3 (pin 8 to 5) *	46 - 870	dB	-	1.50	1.80
Ref value –4.77dB	870 - 1002	dB	-	1.80	2.20
	1002 - 1200	dB	-	2.80	3.30
Input Return Loss *	46 - 405	dB	20	25	-
	405 - 1002	dB	17.5	20	-
	1002 – 1200	dB	11	18	-
Output return Loss 1 & 2* (Pin 1, 4)	46 - 1200	dB	20	25	-
Output return Loss 3 *	46 - 740	dB	20	25	-
(Pin 5)	740 –1002	dB	17	20	-
	1002 -1200	dB	14	18	-
Isolation between outputs	46 - 1002	dB	20	25	-
·	1002 - 1200	dB	18	24	-
Amplitude Unbalance	46 - 1002	dB	-	0.3	0.5
Output 1 to Output 2 (pin 1, 4)					
Amplitude Unbalance	46 - 1002	dB	-	-0.3	-0.5
Output 1 to Output 3 (pin 1, 5)					
Phase Unbalance	50 – 1200	0	-4.0	3.0	4.0

\* Monitored during production tune/test

# Recommended Maximum Ratings <sup>1,2</sup>

Parameter	Value
RF Power	250 mW
DC Current	30 mA
Operating/Storage Temperature	-40° C to +85° C

1. Exceeding any one or combination of these limits may cause permanent damage to this device.

2. M/A-COM Technology Solutions does not recommend sustained operation near these survivability limits.

2

North America Tel: 800.366.2266
Europe Tel: +353.21.244.6400
India Tel: +91.80.4155721
 Visit www.macomtech.com for additional data sheets and product information.

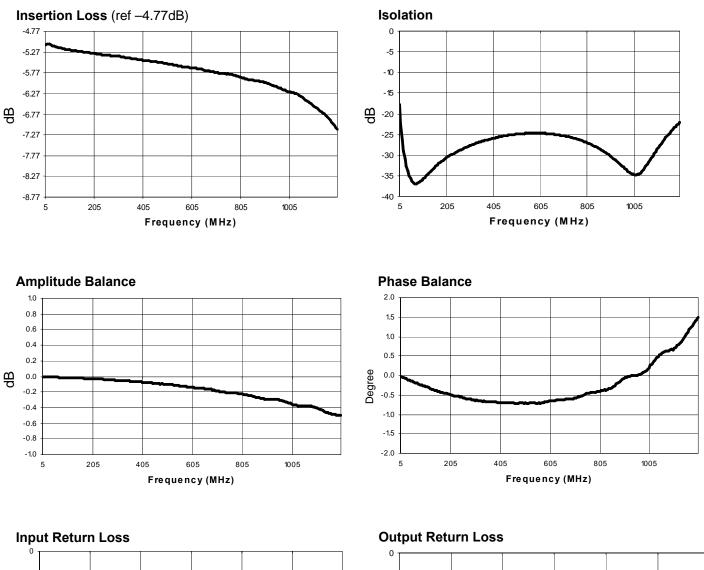
ADVANCED: Data Sheets contain information regarding a product M/A-COM Technology Solutions is considering for development. Performance is based on target specifications, simulated results, and/or prototype measurements. Commitment to develop is not guaranteed. **PRELIMINARY**: Data Sheets contain information regarding a product M/A-COM Technology Solutions has under development. Performance is based on engineering tests. Specifications are typical. Mechanical outline has been fixed. Engineering samples into the trata may be available. Commitment to produce in volume is not guaranteed.



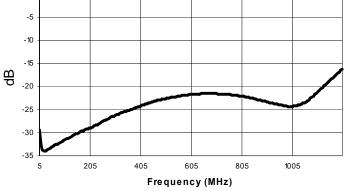
Rev. V2

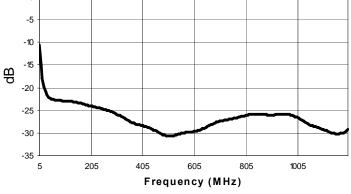
#### **Broadband CATV** 3 way 0 Degree Power Divider

## Typical Performance Curves: $T_A = 25^{\circ}C$ , $Z_0 = 75\Omega$



M/A





3

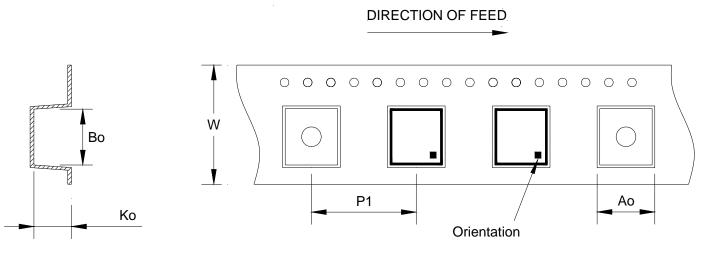
ADVANCED: Data Sheets contain information regarding a product M/A-COM Technology Solutions is considering for development. Performance is based on target specifications, simulated results, and/or prototype measurements. Commitment to develop is not guaranteed. PRELIMINARY: Data Sheets contain information regarding a product M/A-COM Technology Solutions has under development. Performance is based on engineering tests. Specifications are typical. Mechanical outline has been fixed. Engineering Commitment to produce in volume is not guaranteed. amples indio te t data may b available

• North America Tel: 800.366.2266 • Europe Tel: +353.21.244.6400 • India Tel: +91.80.4155721 • China Tel: +86.21.2407.1588 Visit www.macomtech.com for additional data sheets and product information.

COM Technology Solutions Inc. and its affiliates reserve the right to make right to the production of information contained herein without notice. changes to the product

## **Broadband CATV** 3 way 0 Degree Power Divider

#### **Tape Specification:**



ltem	Dimension
Ao	10.26mm +/-0.1mm
Во	13.46mm +/-0.1mm
Ko	6.10mm +/-0.1mm
W	24.00mm +/-0.3mm
P1	16.00mm +/-0.1mm

#### **Ordering Information**

Part Number	Package
MAPDCT0017	500

• North America Tel: 800.366.2266 • Europe Tel: +353.21.244.6400 • India Tel: +91.80.4155721 • China Tel: +86.21.2407.1588 Visit www.macomtech.com for additional data sheets and product information.

M/A COM Technology Solutions ing anons iffiliates reserve the right to make changes to the products extremention contained herein without notice. changes to the productis



Rev. V2

4