

# GaAs SPDT Absorptive Switch with ASIC Driver, DC-3.0 GHz

Rev. V4

#### **Features**

- Typical Isolation: 36 dB (2,000 MHz)
- Typical Insertion Loss: 1.8 dB (2,000 MHz)
- Integral ASIC TTL/CMOS Driver
- Low DC Power Consumption
- 50 Ohm Nominal Impedance
- Tape and Reel Packaging Available
- Test Boards Available
- Lead-Free SOW-24 Package
- 100% Matte Tin Plating over Copper
- Halogen-Free "Green" Mold Compound
- 260°C Reflow Compatible
- RoHS\* Compliant Version of SW65-0114

#### **Description**

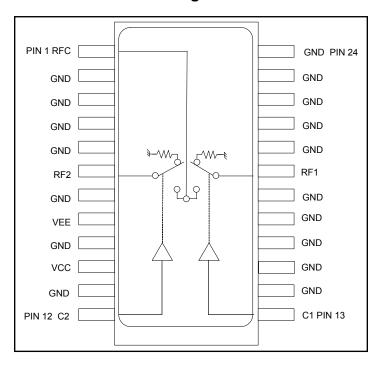
M/A-COM's MASW-007075-000100 is a GaAs MMIC absorptive SPDT switch with an integral silicon ASIC driver. This device is in a 24-lead plastic package. This switch offers excellent broadband performance and repeatability from DC to 3 GHz, while maintaining low DC power dissipation. The MASW-007075-000100 is ideally suited for wireless infrastructure applications. Also available in ceramic package with improved performance.

## **Ordering Information**

Part Number	Package
MASW-007075-000100	Bulk Packaging
MASW-007075-0001TR	1000 piece reel
MASW-007075-0001TB	Sample Test Board

Note: Reference Application Note M513 for reel size information.

#### **Functional Block Diagram**



### **Pin Configuration**

Pin No.	Function	Pin No.	Function
1	RFC	13	C1
2	GND	14	GND
3	GND	15	GND
4	GND	16	GND
5	GND	17	GND
6	RF2	18	GND
7	GND	19	RF1
8	V <sub>EE</sub>	20	GND
9	GND	21	GND
10	V <sub>CC</sub>	22	GND
11	GND	23	GND
12	C2	24	GND

<sup>\*</sup> Restrictions on Hazardous Substances, European Union Directive 2002/95/EC.

ADVANCED: Data Sheets contain information regarding a product M/A-COM Technology Solutions is considering for development. Performance is based on target specifications, simulated results, and/or prototype measurements. Commitment to develop is not guaranteed.

PRELIMINARY: Data Sheets contain information regarding a product M/A-COM Technology Solutions has under development. Performance is based on engineering tests. Specifications are typical. Mechanical outline has been fixed. Engineering samples into the true at may be available. Commitment to produce in volume is not guaranteed.

North America Tel: 800.366.2266 / Fax: 978.366.2266

<sup>•</sup> Europe Tel: 44.1908.574.200 / Fax: 44.1908.574.300

Asia/Pacific Tel: 81.44.844.8296 / Fax: 81.44.844.8298
Visit www.macomtech.com for additional data sheets and product information.



# GaAs SPDT Absorptive Switch with ASIC Driver, DC-3.0 GHz

Rev. V4

#### Electrical Specifications: $T_A = 25$ °C, $Z_0 = 50\Omega$

Parameter	Test Conditions	Units	Min	Тур	Max
Insertion Loss	DC - 3.0 GHz	dB	_	1.8	2.2
Isolation (All arms off)	DC - 3.0 GHz	dB	33	36	_
VSWR	DC - 3.0 GHz On Off	_	_	1.7:1 2.1:1	2.2:1 2.2:1
T <sub>rise</sub> T <sub>fall</sub> T <sub>on</sub> T <sub>off</sub> Transients	10%/90%, 90%/10% <sup>1</sup> 50% TTL to 90%/10% RF In-band (peak to peak)	ns ns mV		15 50 50	50 150 150
1 dB Compression	.05 GHz .5 - 3.0 GHz	dBm dBm	_	+20 +27	
Input IP <sub>3</sub>	Two tone inputs 0.05 GHz up to +5 dBm 0.5 - 3.0 GHz	dBm dBm	_	+35 +46	_
V <sub>CC</sub>	_	V	+4.5	+5.0	+5.5
V <sub>EE</sub>	_	V	-8.0	-5.0	-4.75
V <sub>IL</sub> V <sub>IH</sub>	LOW-level input voltage HIGH-level input voltage	V V	0.0 2.0	_	0.8 5.0
lin (Input Leakage Current)	Vin = V <sub>CC</sub> or GND	uA	-1.0	_	1.0
Icc (Quiescent Supply Current)	Vcntrl = V <sub>CC</sub> or GND	uA	_	250	400
Δlcc (Additional Supply Current Per TTL Input Pin)	V <sub>CC</sub> = Max, Vcntrl = V <sub>CC</sub> - 2.1 V	mA	_	_	1.0
lee	VEE min to max, Vin = $V_{IL}$ or $V_{IH}$	mA	-1.0	-0.2	_

<sup>1.</sup> Decoupling capacitors (.01  $\mu\text{F})$  are required on the power supply lines.

## Absolute Maximum Ratings <sup>2,3</sup>

Parameter	Absolute Maximum	
Max. Input Power 0.05 GHz 0.5 - 3.0 GHz <sup>4</sup>	+27 dBm +34 dBm	
V <sub>CC</sub>	-0.5V ≤ V <sub>CC</sub> ≤ +7.0V	
V <sub>EE</sub>	-8.5V ≤ V <sub>EE</sub> ≤ +0.5V	
V <sub>CC</sub> - V <sub>EE</sub>	$-0.5V \le V_{CC} - V_{EE} \le 14.5V$	
Vin <sup>5</sup>	$-0.5V \le Vin \le V_{CC} + 0.5V$	
Operating Temperature	-40°C to +85°C	
Storage Temperature	-65°C to +125°C	

- 2. Exceeding any one or combination of these limits may cause permanent damage to this device.
- M/A-COM does not recommend sustained operation near these survivability limits.
- When the RF input is applied to the terminated port, the absolute maximum power is +30 dBm.
- Standard CMOS TTL interface, latch-up will occur if logic signal is applied prior to power supply.

## **Handling Procedures**

Please observe the following precautions to avoid damage:

#### **Static Sensitivity**

Gallium Arsenide Integrated Circuits are sensitive to electrostatic discharge (ESD) and can be damaged by static electricity. Proper ESD control techniques should be used when handling these devices.

#### **Truth Table**

TTL Control Input		RF Common To:		
C1	C2	RF1	RF2	
1	0	On	Off	
0	1	Off	On	

- **ADVANCED:** Data Sheets contain information regarding a product M/A-COM Technology Solutions is considering for development. Performance is based on target specifications, simulated results, and/or prototype measurements. Commitment to develop is not guaranteed.
- PRELIMINARY: Data Sheets contain information regarding a product M/A-COM Technology Solutions has under development. Performance is based on engineering tests. Specifications are typical. Mechanical outline has been fixed. Engineering samples are one of the carmy by a validable Commitment to produce in volume is not guaranteed.
- North America Tel: 800.366.2266 / Fax: 978.366.2266
- Europe Tel: 44.1908.574.200 / Fax: 44.1908.574.300
- Asia/Pacific Tel: 81.44.844.8296 / Fax: 81.44.844.8298
   Visit www.macomtech.com for additional data sheets and product information.

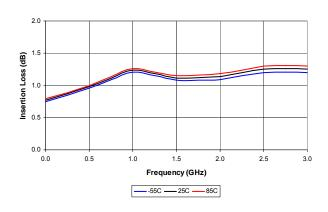


GaAs SPDT Absorptive Switch with ASIC Driver, DC-3.0 GHz

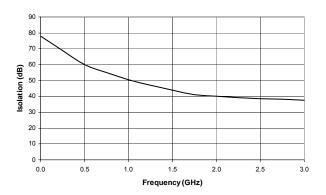
Rev. V4

### **Typical Performance Curves**

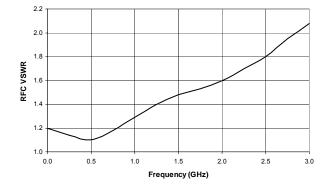
#### Insertion Loss vs. Frequency



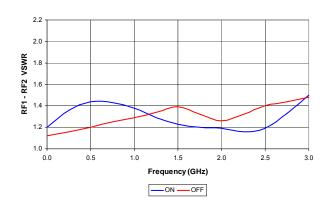
#### Isolation Loss vs. Frequency



#### RFC VSWR vs. Frequency



#### RF1-RF2 VSWR vs. Frequency



• Europe Tel: 44.1908.574.200 / Fax: 44.1908.574.300

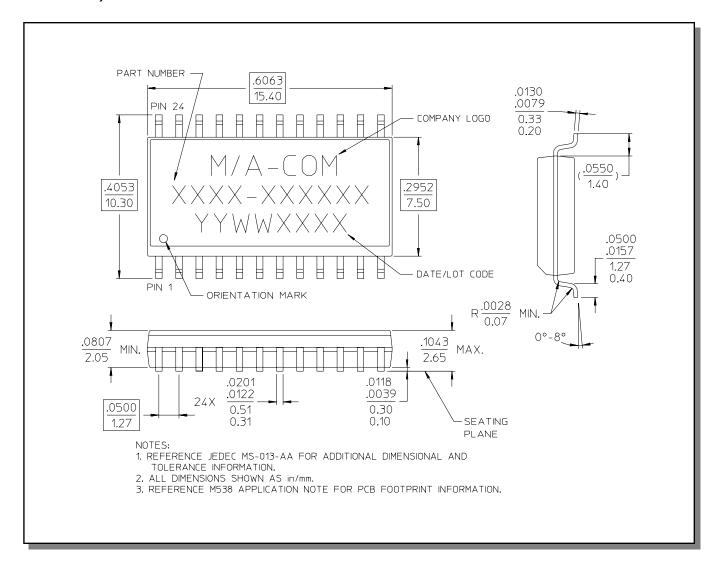
Asia/Pacific Tel: 81.44.844.8296 / Fax: 81.44.844.8298
 Visit www.macomtech.com for additional data sheets and product information.



GaAs SPDT Absorptive Switch with ASIC Driver, DC-3.0 GHz

Rev. V4

## Lead-Free, SOW-24<sup>†</sup>



<sup>&</sup>lt;sup>†</sup> Reference Application Note M538 for lead-free solder reflow recommendations.

<sup>•</sup> Europe Tel: 44.1908.574.200 / Fax: 44.1908.574.300

Asia/Pacific Tel: 81.44.844.8296 / Fax: 81.44.844.8298
 Visit www.macomtech.com for additional data sheets and product information.