

GaAs SPDT Switch DC - 3.0 GHz

Rev. V1

#### **Features**

- Low Insertion Loss: 0.4 dB @ 2.4 GHz
- Moderate Isolation: 25 dB @ 2.4 GHz
- Low Power Consumption: 5 μA @ +3.0 V
- Lead-Free SC-70 (SOT-363) Package
- 100% Matte Tin Plating over Copper
- Halogen-Free "Green" Mold Compound
- RoHS\* Compliant and 260°C Reflow Compatible

# Description

M/A-COM's MASW-008075 is a GaAs PHEMT MMIC SPDT switch in a lead-free SC-70 (SOT-363) surface mount plastic package. The MASW-008075 is ideally suited for applications where very small size and low cost are required.

Typical applications are transmit / receive (Tx / Rx) switching in linear systems such as WLAN 802.11b/g. Other applications include 1.9 GHz and 2.4 GHz DECT and linear systems operating up to 3.0 GHz.

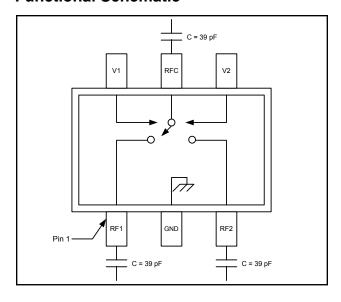
The MASW-008075 is fabricated using a 0.5 micron gate length GaAs PHEMT process. The process features full passivation for performance and reliability.

# Ordering Information <sup>1</sup>

Part Number	Package
MASW-008075-000000	Bulk packaging
MASW-008075-TR3000	3000 piece reel
MASW-008075-001SMB	Sample Board

1. Reference Application Note M513 for reel size information.

### **Functional Schematic**



## **Pin Configuration**

Pin No.	Pin Name	Description		
1	RF1	RF Port 1		
2	GND	Ground		
3	RF2	RF Port 2		
4	V2	Control 2		
5	RFC	RF Input		
6	V1	Control 1		

# Absolute Maximum Ratings <sup>2,3</sup>

Parameter	Absolute Maximum		
Input Power (0.5 - 3.0 GHz) 3 V Control	+30 dBm		
Voltage	-8.5 V <u>&lt;</u> Vc <u>&lt;</u> +8.5 V		
Operating Temperature	-40°C to +85°C		
Storage Temperature	-65°C to +150°C		

- 2. Exceeding any one or combination of these limits may cause permanent damage to this device.
- 3. M/A-COM does not recommend sustained operation near these survivability limits.

ADVANCED: Data Sheets contain information regarding a product M/A-COM Technology Solutions is considering for development. Performance is based on target specifications, simulated results, and/or prototype measurements. Commitment to develop is not guaranteed.

PRELIMINARY: Data Sheets contain information regarding a product M/A-COM Technology Solutions has under development. Performance is based on engineering tests. Specifications are typical. Mechanical outline has been fixed. Engineering samples and/or test data may be available. Commitment to produce in volume is not nuaranteed.

- North America Tel: 800.366.2266 / Fax: 978.366.2266
- Europe Tel: 44.1908.574.200 / Fax: 44.1908.574.300
- Asia/Pacific Tel: 81.44.844.8296 / Fax: 81.44.844.8298
   Visit www.macomtech.com for additional data sheets and product information.

M/A-COM Technology Solutions Inc. and its affiliates reserve the right to make changes to the product(s) or information contained herein without notice.

<sup>\*</sup> Restrictions on Hazardous Substances, European Union Directive 2002/95/EC.



# GaAs SPDT Switch DC - 3.0 GHz

Rev. V1

# Electrical Specifications: $T_A = 25$ °C, $V_C = 0 \text{ V} / 3 \text{ V}$ , $Z_0 = 50 \Omega^4$

Parameter	Test Conditions	Units	Min.	Тур.	Max.
Insertion Loss <sup>5</sup>	1.0 GHz 2.4 GHz	dB dB	_	0.3 0.4	— 0.5
Isolation	1.0 GHz 2.4 GHz	dB dB	 23	23 25	_
VSWR	0.05 - 3.0 GHz	Ratio	_	1.2:1	_
IIP2	Two Tone, +5 dBm / Tone, 5 MHz Spacing 2.4 GHz dBm		_	80	_
IIP3	Two Tone, +5 dBm / Tone, 5 MHz Spacing 2.4 GHz	dBm	_	48	_
Input P1dB	_	dBm	_	28	_
Trise, Tfall	10% to 90% RF and 90% to 10% RF	nS	_	35	_
Ton, Toff	50% control to 90% RF, 50% control to 10% RF	nS	_	40	_
Transients	_	mV	_	10	_
Current	V <sub>C</sub> = 3.0 V	μA	_	5	10

- 4. For positive voltage control, external DC blocking capacitors are required on all RF ports.
- 5. Insertion Loss can be optimized by varying the DC blocking capacitor value, e.g. 1000 pF for 100 MHz 1.0 GHz, 39 pF for 0.5 3.0 GHz.

### Truth Table 6,7

Control V1	Control V2	RFC-RF1	RFC-RF2
0	1	On	Off
1	0	Off	On

Differential voltage, V (state 1) - V (state 0), must be +2.3 V minimum and must not exceed 8.5 V.

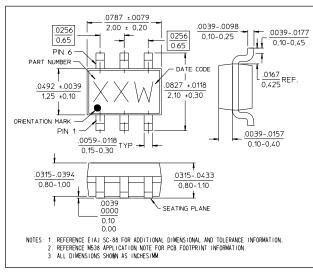
# **Handling Procedures**

The following precautions should be observed to avoid damage:

#### Static Sensitivity

Gallium Arsenide Integrated Circuits are sensitive to electrostatic discharge (ESD) and can be damaged by static electricity. Proper ESD control techniques should be used when handling these devices.

# Lead-Free SC-70 (SOT-363)<sup>†</sup>



<sup>&</sup>lt;sup>†</sup> Reference Application Note M538 for lead-free solder reflow recommendations.

Meets JEDEC moisture sensitivity level 1 requirements.

ADVANCED: Data Sheets contain information regarding a product M/A-COM Technology Solutions is considering for development. Performance is based on target specifications, simulated results, and/or prototype measurements. Commitment to develop is not guaranteed. PRELIMINARY: Data Sheets contain information regarding a product M/A-COM Technology Solutions has under development. Performance is based on engineering tests. Specifications are typical. Mechanical outline has been fixed. Engineering samples and/or test data may be available. Commitment to produce in volume is not guaranteed.

- North America Tel: 800.366.2266 / Fax: 978.366.2266
- Europe Tel: 44.1908.574.200 / Fax: 44.1908.574.300
- Asia/Pacific Tel: 81.44.844.8296 / Fax: 81.44.844.8298
   Visit www.macomtech.com for additional data sheets and product information.

M/A-COM Technology Solutions Inc. and its affiliates reserve the right to make changes to the product(s) or information contained herein without notice.

<sup>7.</sup>  $0 = 0 \text{ V} \pm 0.2 \text{ V}$ , 1 = +2.5 V to 5.0 V

<sup>2</sup> 

# MASW-008075

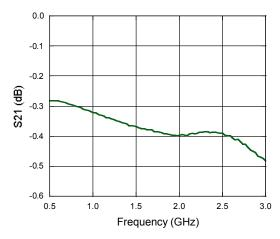


GaAs SPDT Switch DC - 3.0 GHz

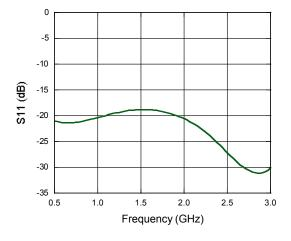
Rev. V1

# **Typical Performance Curves**

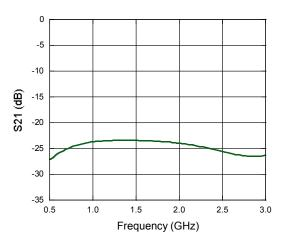
#### **Insertion Loss**



#### Return Loss



#### Isolation



- North America Tel: 800.366.2266 / Fax: 978.366.2266
- Europe Tel: 44.1908.574.200 / Fax: 44.1908.574.300
- Asia/Pacific Tel: 81.44.844.8296 / Fax: 81.44.844.8298
   Visit www.macomtech.com for additional data sheets and product information.

M/A-COM Technology Solutions Inc. and its affiliates reserve the right to make changes to the product(s) or information contained herein without notice.