

High Level Termination Insensitive Mixer, 1 - 3500 MHz

Rev. V4

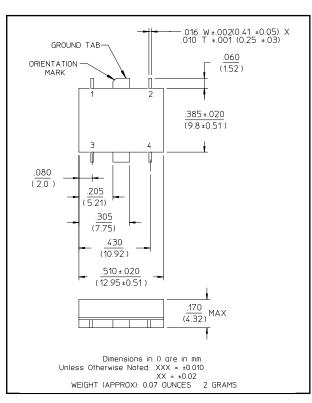
Features

- Operates Over Full PCN/PCS/PHS/MSS Bands
- Low Conversion Loss
- Fully Hermetic Package
- Intermodulation Ratio Insensitive to System Mismatches
- VSWR: <2.0:1 Typical Midband
- Isolation: 35 dB Typical Midband
- High IIP₃ (+28 dBm Typical 1-3500 MHz)

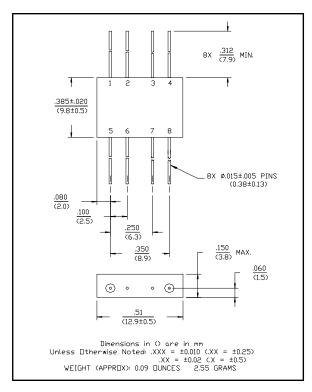
Description

M/A-COM's MD-189 and MDS-189 are high level termination insensitive mixers. These devices are packaged in 8-lead flatpack and SMT packages. These mixers offer consistent and repeatable flat intermodulation performance and flat conversion loss with low spurious signal generation independent of system mismatch from 1 to 3500 MHz. MD-189 and MDS-189 are ideally suited for RF/IF communications applications requiring high intercept point performance.

SF-1 (MDS-189)



FP-2 (MD-189)



Pin Configuration (MD-189)

Pin No.	Function	Pin No.	Function
1	GND	5	LO
2	GND	6	GND
3	GND	7	GND
4	IF	8	RF

Pin Configuration (MDS-189)

Pin No.	Function	Pin No.	Function
1	GND	3	LO
2	IF	4	RF

Absolute Maximum Ratings 1

Parameter	Absolute Maximum
Max Input Power ² Total Power	0.5W Derated to 85°C @ 3.2 mW/°C
LO Power	+27 dBm

- 1. Operation of this device above any one of these parameters nay cause permanent damage.
- 2. Ambient Temperature $(T_A) = +25^{\circ}C$
- North America Tel: 800.366.2266 Europe Tel: +353.21.244.6400
- China Tel: +86.21.2407.1588 • India Tel: +91.80.4155721

ADVANCED: Data Sheets contain information regarding a product M/A-COM Technology Solutions is considering for development. Performance is based on target specifications, simulated results, and/or prototype measurements. Commitment to develop is not guaranteed.

Visit www.macomtech.com for additional data sheets and product information.

MD-/MDS-189



High Level Termination Insensitive Mixer, 1 - 3500 MHz

Rev. V4

Electrical Specifications¹: $T_A = -55$ °C to +85°C

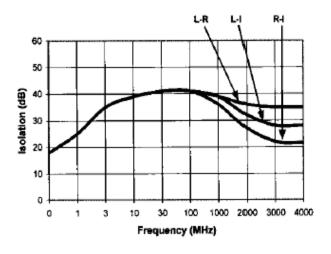
Frequency: RF, LO Ports = 1-3500 MHz, IF Port = 5-1500 MHz

Parameter	Test Conditions	Frequency	Units	Min	Тур	Max
Conversion Loss	LO @ 23 dBm IF @ 60 MHz	5 - 1000 MHz 1000 - 3000 MHz 1 - 3500 MHz	dB dB dB		6.5 7.5 8.0	7.0 8.5 9.5
Isolation	LO to RF	1 - 2000 MHz 2000 - 3500 MHz	dB dB	30 25	35 30	_
	LO to IF	1 - 2000 MHz 2000 - 3500 MHz	dB dB	25 20	30 25	_
	RF to IF	10 - 500 MHz 1 - 3500 MHz	dB dB	30 15	35 20	_
Input Compression (1 dB)	LO @ 23 dBm IF @ 60 MHz	_	_	_	+20	_
IIP ₃	LO @ 23 dBm IF @ 60 MHz	_	dBm	_	+28	_
Desensitivity (1dB)	LO @ 23 dBm IF @ 60 MHz		dBm dBm	_	+17	
SSB Noise Figure	LO @ 23 dBm IF @ 60 MHz Within 1 dB of Conversion Loss Max	_	_	_	_	_

Bottom View of SF-1

Typical Performance Curves

Isolation - Input +23 dBm



- North America Tel: 800.366.2266 Europe Tel: +353.21.244.6400

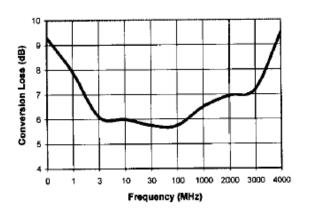


High Level Termination Insensitive Mixer, 1 - 3500 MHz

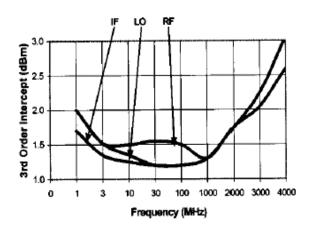
Rev. V4

Typical Performance Curves

Conversion Loss - LO @ +23 dBm, IF @ 60 MHz



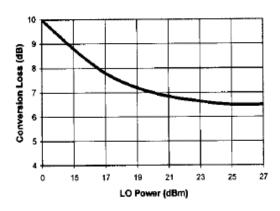
VSWR



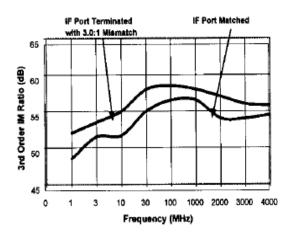
Ordering Information

Part Number	Package	
MD-189 PIN	FP-2	
MDS-189 PIN	SF-1	

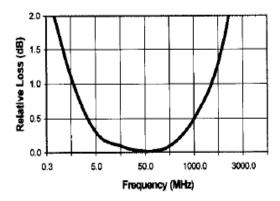
Conversion Loss vs. LO Power -RF @ 2000 MHz 0 dBm, IF @ 60 MHz



3rd Order IM Ratio - LO @ +23 dBm,



IF Port Response



typical. Mechanical outline has been fixed. Engineering samples

Commitment to produce in volume is not du

Solutions has under development. Performance is based on engineering tests. Specifications are

• North America Tel: 800.366.2266 • Europe Tel: +353.21.244.6400

• India Tel: +91.80.4155721 Visit www.macomtech.com for additional data sheets and product information.

• China Tel: +86.21.2407.1588