

Load Insensitive Mixer

Rev. V4

Features

- LO 1 TO 3400 MHz
- RF 1 TO 3400 MHz
- IF 1 TO 2000 MHz
- LO DRIVE: +23 dBm (NOMINAL)
- INSENSITIVE TO SYSTEM MISMATCH
- HIGH INTERCEPT: +29 dBm (TYP.)
- AVAILABLE IN SURFACE MOUNT
- +260°C REFLOW COMPATIBLE

Description

The SM4TH is a termination insensitive mixer, designed for use in military, commercial and test equipment applications. The design utilizes Schottky bridge quad diodes, broadband ferrite baluns and internal loads to provide excellent performance without degradation due to external VSWR mismatches. Environmental screening available to MIL-STD-883, MIL-STD-202, or MIL-DTL-28837, consult factory.

Ordering Information

Part Number	Package
SM4TH	Surface Mount

Product Image



Electrical Specifications: $Z_0 = 50\Omega$ Lo = +23 dBm (Downconverter application only)

Dovernator	Total Conditions	Huita	Typical	Guaranteed	
Parameter Test Conditions		Units		+25°C	-54º to +85ºC
SSB Conversion Loss (max) & SSB Noise Figure (max)	$fR = 0.005 \text{ to } 2.0 \text{ GHz}, fL = 0.005 \text{ to } 2.0 \text{ GHz}, fI = 0.001 \text{ to } 0.5 \text{ GHz} \\ fR = 0.001 \text{ to } 3.4 \text{ GHz}, fL = 0.001 \text{ to } 3.4 \text{ GHz}, fI = 0.001 \text{ to } 2.0 \text{ GHz} \\$	dB dB	7.0 9.0	8.0 10.5	8.5 11.0
Isolation, L to R (min)	fL = 0.01 to 1.5 GHz fL = 0.01 to 3.4 GHz	dB dB	35 35	30 22	29 21
Isolation, L to I (min)	fL = 0.01 to 1.5 GHz fL = 0.01 to 3.4 GHz	dB dB	40 35	30 25	29 24
Isolation, R to I (min)	fR = 0.001 to 3.4 GHz	dB	21		
1 dB Conversion Comp.	fL= +23 dBm	dBm	+17		
Input IP3	fR1 = 2 GHz at 0 dBm, fR2 = 2.01 GHz at 0 dBm, fL = 1.9 GHz at +23 dBm	dBm	+29		

[•] North America Tel: 800.366.2266 • Europe Tel: +353.21.244.6400

India Tel: +91.80.4155721
 China Tel: +86.21.2407.1588

Visit www.macomtech.com for additional data sheets and product information.

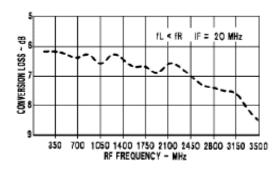


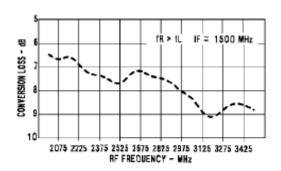
Load Insensitive Mixer

Rev. V4

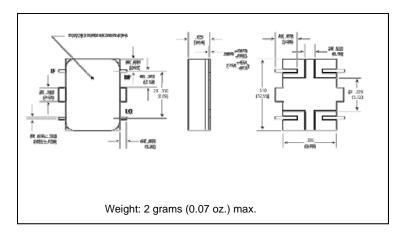
Typical Performance Curves

Conversion Loss vs. Frequency





Outline Drawing: Surface Mount *



* Dimensions are inches (millimeters) ±0.015 (0.38) unless otherwise specified.

Absolute Maximum Ratings

Parameter	Absolute Maximum		
Operating Temperature	-54°C to +100°C		
Storage Temperature	-65°C to +100°C		
Peak Input Power	+27 dBm max @ +25°C +23 dBm max @ +100°C		
Peak Input Current	50 mA DC		

• India Tel: +91.80.4155721

• North America Tel: 800.366.2266 • Europe Tel: +353.21.244.6400

• China Tel: +86.21.2407.1588 Visit www.macomtech.com for additional data sheets and product information.