SW-231-PIN

Matched GaAs SPST Switch, 5 - 4000 MHz

Features

- Low Insertion Loss: 2.0 dB Typical
- Fast Switching Speed: 20 ns Typical
- Ultra Low DC Power Consumption: 0.07 mA Typical
- Integral TTL
- 50 Ohm Nominal Impedance
- MIL-STD-883 Screening Available

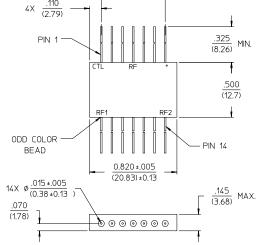
Description



Rev. V4

4X (-110) (2.79) --- - 6 EOUAL SPACES © 0.100 (2.54) TOLERANCE NON-CUMLATIVE

Functional Block Diagram



Dimensions in () are in mm Unless Otherwise Noted: .XXX = ±0.010 (.XX = ±0.25) .XX = ±0.02 (.X = ±0.5) WEIGHT (APPROX): 0.14 OUNCES 4 GRAMS

Ordering Information

Part Number	Package		
SW-231-PIN	FP-16		

Note: Reference Application Note M513 for reel size information. Note: Die quantity varies.

Truth Table

TTL Control Input "1" = Logic High	Condition of Switch		
TTĽ	RF1 to RF2		
1	ON		
2	OFF		

* Restrictions on Hazardous Substances, European Union Directive 2002/95/EC.

1

ADVANCED: Data Sheets contain information regarding a product M/A-COM Technology Solutions is considering for development. Performance is based on target specifications, simulated results, and/or prototype measurements. Commitment to develop is not guaranteed.
PRELIMINARY: Data Sheets contain information regarding a product M/A-COM Technology Solutions has under development. Performance is based on engineering tests. Specifications are typical. Mechanical outline has been fixed, Engineering samples motor but out and may be available. Commitment to produce in volume is not guaranteed.
North America Tel: 800.366.2266
India Tel: +91.80.4155721
China Tel: +86.21.2407.1588
Visit www.macomtech.com for additional data sheets and product information. Specifications are typical. Mechanical outline has been fixed, Engineering samples motor but out are may be available. Commitment to produce in volume is not guaranteed.

SW-231-PIN



Matched GaAs SPST Switch, 5 - 4000 MHz

Rev. V4

Electrical Specifications: $T_A = -55^{\circ}C$ to +85°C¹

Parameter	Test Conditions	Frequency	Units	Min	Тур	Max
Insertion Loss	_	5 - 4000 MHz 5 - 3000 MHZ 5 - 2000 MHz 5 - 1000 MHz 5 - 500 MHz	dB dB dB dB dB	 	 	4.0 2.8 1.9 1.2 1.1
VSWR	_	5 - 4000 MHz 5 - 2000 MHz 5 - 1000 MHz 5 - 500 MHz	Ratio Ratio Ratio Ratio	 	 	2.3:1 1.9:1 1.5:1 1.4:1
Isolation	_	5 - 4000 MHz 5 - 2000 MHz 5 - 1000 MHz 5 - 500 MHz	dB dB dB dB	22 37 50 60	 	
Ton, Toff Ton, Toff Transients	50% CTL to 90/10% RF In-band		nS nS mV		7 20 70	
1 dB Compression	Input Power	500 - 4000 MHz 50 MHz	dBm dBm		+27 +21	_
IP ₂	For two tone input power up to +13 dBm	500 - 4000 MHz 50 MHz	dBm dBm	_	+68 +60	
IP ₃	For two tone input power up to +13 dBm	500 - 4000 MHz 50 MHz	dBm dBm	_	+46 +40	_
Bias Power	+5 VDC @ 0.07 mA Typical	_	mA	—	—	1

1. All specifications apply when operated with bias voltages of +5 VDC and 50 ohm impedance at all RF ports.

2

ADVANCED: Data Sheets contain information regarding a product M/A-COM Technology Solutions is considering for development. Performance is based on target specifications, simulated results, and/or prototype measurements. Commitment to develop is not guaranteed. PRELIMINARY: Data Sheets contain information regarding a product M/A-COM Technology Solutions has under development. Performance is based on engineering tests. Specifications are typical. Mechanical outline has been fixed. Engineering samples into the troate may be available. Commitment to produce in volume is not guaranteed.

SW-231-PIN

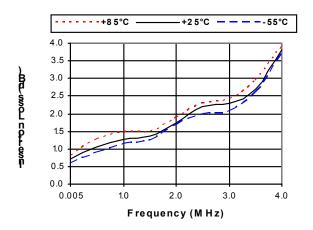
Matched GaAs SPST Switch, 5 - 4000 MHz



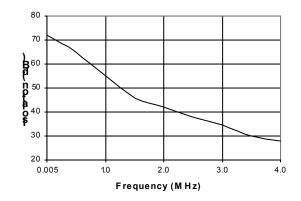
Rev. V4

Typical Performance Curves

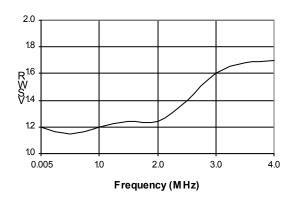
Insertion Loss



Isolation



VSWR



is considering for development. Performance is based on target specifications, simulated results, and/or prototype measurements. Commitment to develop is not guaranteed.

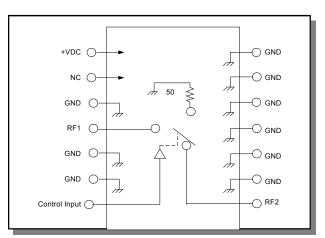
t us a may be available.

ch: ng

PRELIMINARY: Data Sheets contain information regarding a product M/A-COM Technology Solutions has under development. Performance is based on engineering tests. Specifications are

Commitment to produce in volume is not guaranteed.

Schematic



ADVANCED: Data Sheets contain information regarding a product M/A-COM Technology Solutions • North America Tel: 800.366.2266 • Europe Tel: +353.21.244.6400 • China Tel: +86.21.2407.1588 • India Tel: +91.80.4155721 Visit www.macomtech.com for additional data sheets and product information.

M/A-COM Technology Soution's incranders affiliates reserve the right to make Changes to the product(s) of information correlined herein without notice.