


Data Sheet

Part Number 856526 810 MHz SAW Filter

Features

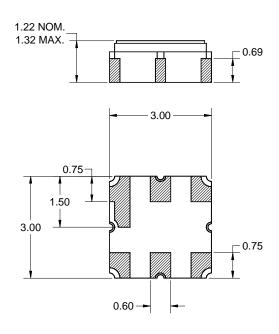
- For WiMAX applications
- Usable bandwidth 10 MHz
- High attenuation
- No impedance matching required for operation at 50 Ω
- Single-ended operation
- Ceramic Surface Mount Package (SMP)
- Hermetic
- RoHS compliant (2002/95/EC), Pb-free (Pb)





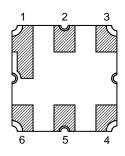
Package

Surface Mount 3.00 x 3.00 x 1.22 mm SMP-12



Pin Configuration

Bottom View



Single-ended Configuration

Pin No.	Description
2	Input
5	Output
1,3,4,6	Case ground

Dimensions shown are nominal in millimeters All tolerances are ± 0.15 mm except overall length and width ± 0.10 mm

Body: Al₂O₃ ceramic Lid: Kovar, Ni plated Terminations: Au plating 0.5 - 1.0μm, over a 2 – 6μm Ni plating



Part Number 856526 810 MHz SAW Filter

Data Sheet

Electrical Specifications (1)

Operating Temperature Range: (2) -40 to +85 °C

Parameter (3)	Minimum	Typical (4)	Maximum	Unit
Center Frequency	-	810	-	MHz
Maximum Insertion Loss				
805 - 815 MHz	-	3.5	5.0	dB
Amplitude Ripple (5)				
805 - 815 MHz	-	0.7	2.0	dB
Group Delay Variation				
805 - 815 MHz	-	40	150	ns
Absolute Attenuation				
10 - 760 MHz	50	58	-	dB
760 - 790 MHz	30	47	-	dB
790 - 792 MHz	20	42	-	dB
792 - 794.5 MHz	10	30	-	dB
825.5 - 828 MHz	10	30	-	dB
828 - 830 MHz	20	40	-	dB
830 - 860 MHz	30	47	-	dB
860 - 1300 MHz	50	56	-	dB
Source Impedance (single-ended) (6)	-	50	-	Ω
Load Impedance (single-ended) (6)	-	50	-	Ω

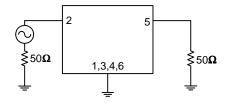
Notes:

- 1. All specifications are based on the TriQuint test circuit shown below
- 2. In production, devices will be tested at room temperature to a guardbanded specification to ensure electrical compliance over temperature
- 3. Electrical margin has been built into the design to account for the variations due to temperature drift and manufacturing tolerances
- 4. Typical values are based on average measurements at room temperature
- 5. Amplitude ripple is defined as the worst case difference between the peak and adjacent valley within the defined frequency points
- 6. This is the optimum impedance in order to achieve the performance shown

Test Circuit:

Actual matching values may vary due to PCB layout and parasitics

50 Ω Single-ended Input No impedance matching required



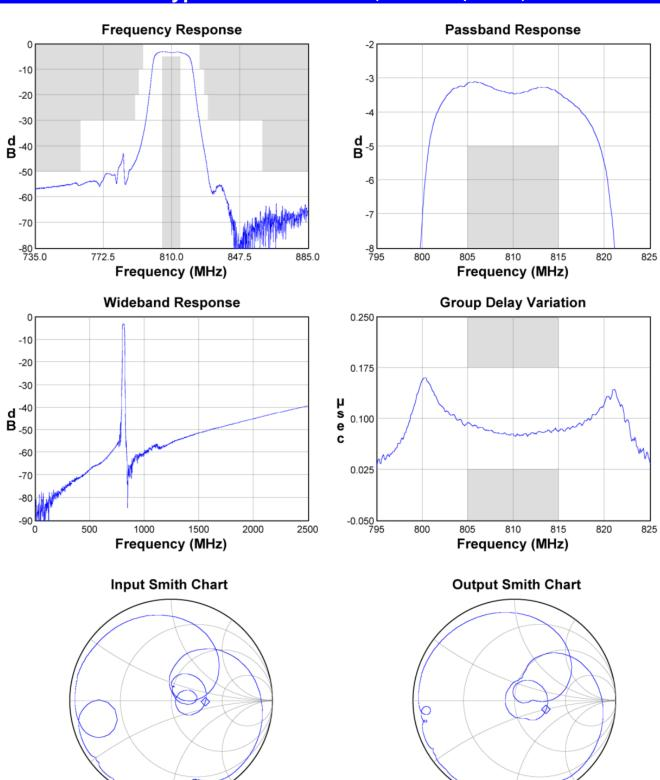
50 Ω
Single-ended
Output
No impedance matching
required



Part Number 856526 810 MHz SAW Filter

Data Sheet

Typical Performance (at room temperature)





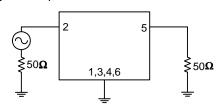
Data Sheet

Part Number 856526 810 MHz SAW Filter

Matching Schematics

Actual matching values may vary due to PCB layout and parasitics

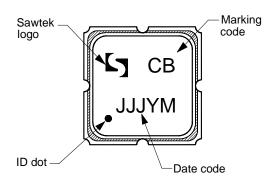
50 Ω
Single-ended
Input
No impedance matching
required

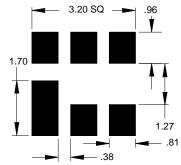


50 Ω
Single-ended
Output
No impedance matching
required

Marking

PCB Footprint

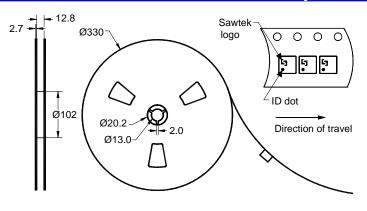


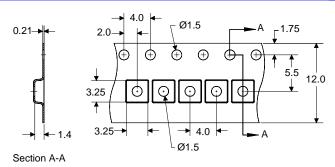


The date code consists of: day of the current year (Julian, 3 digits), last digit of the year (1 digit) and hour (2 digits)

This footprint represents a recommendation only Dimensions shown are nominal in millimeters

Tape and Reel





Dimensions shown are nominal in millimeters Packaging quantity: 5000 units/reel



Data Sheet

Part Number 856526 810 MHz SAW Filter

Maximum Ratings							
Parameter	Symbol	Minimum	Maximum	Unit			
Operating Temperature Range	Т	-40	+85	°C			
Storage Temperature Range	T_{sta}	-40	+85	Õ			

Important Notes

Warnings

Electrostatic Sensitive Device (ESD)



Avoid ultrasonic exposure

RoHS Compliance

This product complies with EU directive 2002/95/EC (RoHS)



Solderability

Compatible with JESD22-B102, Pb-free process, 260C peak reflow temperature (see soldering profile)

Links to Additional Technical Information

PCB Layout Tips Qualification Flowchart Soldering Profile

S-Parameters **RoHS Information** Other Technical Information

TriQuint's liability is limited only to the Surface Acoustic Wave (SAW) component(s) described in this data sheet. TriQuint does not accept any liability for applications, processes, circuits or assemblies, which are implemented using any TriQuint component described in this data sheet.

Contact Information

TriQuint 🌘 SEMICONDUCTOR PO Box 609501 Orlando, FL 32860-9501 USA

Phone: +1 (407) 886-8860 Fax: +1 (407) 886-7061 Email: info-product@tqs.com Web: www.triquint.com

Or contact one of our worldwide Network of sales offices, Representatives or distributors